

# System 3R **Tooling**

# for electrode manufacturing & EDMing



#### GF Machining Solutions: all about you

When all you need is everything, it's good to know that there is one company that you can count on to deliver complete solutions and services. From world-class electrical discharge machines (EDM), Laser texturing and Additive Manufacturing through to first-class Milling and Spindles, Tooling, Automation and software systems — all backed by unrivalled customer service and support — we, through our AgieCharmilles, Microlution, Mikron Mill, Liechti, Step-Tec and System 3R technologies, help you raise your game and increase your competitive edge.

# Design and quality by System 3R

# Contents

4
10
22
51
56
66
76
85
91
93
100
103
106
108



# Care for the environment and protection of natural resources are key elements in System 3R's operations

- + We take all necessary precautions to prevent contamination of soil, air and water.
- + In our production processes, we continually improve the efficiency of our energy use.
- + The products and methodologies we offer the market improve the efficiency of our customers' use of existing resources.
- Manufactured to meet System 3R's quality requirements, but partly or completely made in a production plant that is not covered by System 3R's ISO9000 certificate.

Indicates that the product will normally be shipped within two weeks, provided that it is in stock when the order is placed.

3R-XXX in an article number means that the article is established on the market and has proven its quality in extensive use by customers. All 3R articles are to be regarded as standard articles and thus have a quality certificate.

Our thanks to Formverktyg i Nynäshamn AB for the loan of products used in photographs in this catalogue.





Experience always shows that measures to reduce the idle times of your machines are significantly more worthwhile than chasing seconds in the actual machining process. The solution is a stable and exact reference system. This lets you preset away from the machine and then set up the machine with minimum idle time. **Quickly and precisely!** 

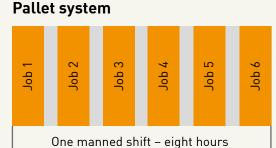


Fitting the machines with the same reference system means that electrodes and workpieces can be moved between the machines without subsequent alignment and checking – One Minute Set-up.

Minute Set-uP

#### **Conventional setting-up**







Higher productivity, calculation example:

	Conventional setting-up	Pallet system
Working time per day	8	8
Setting-up time per day (hours)	-4	-0.5
Spindle time per day	=4	=7.5
Working days per week	x5	x5
Spindle time per week	= 20	=37.5

#### Faster payback, calculation example:

	Conventional setting-up	Pallet system
Hourly invoicing (€)	50	50
Spindle time / week (hours)	x20	x37.5
Revenue / week (€)	=1 000	=1 875
Capital cost of machine (€)	150 000	150 000
Capital cost pallet system (€)	0	+10 000
Total capital outlay (€)	=150 000	=160 000
Paybacktime (weeks)	150	85



### A reference system minimises setup times

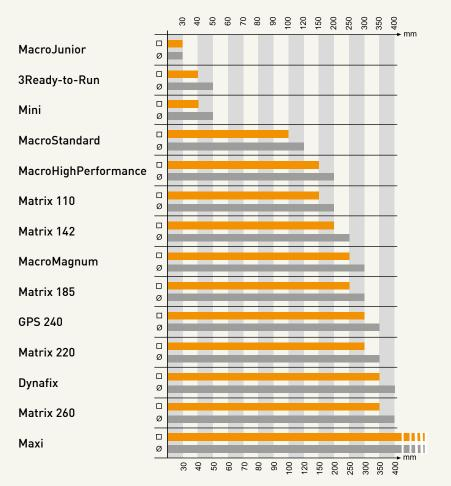
Every minute that can be converted from internal to external setting time increases the spindle time of the machine and with it the productivity of the business. **Big earnings are within your reach** The machine generates revenue when its spindle is turning – and only then.

Work smarter, not harder.



# Introduction – Rough guidance to tooling

Maximum size of workpiece or electrode, square or round (mm)




#### Maximum workpiece weight (kg)

<b>Pallet size</b> (mm)	Macro Junior	3Ready -to-Run	Mini	Macro Std/HP	Macro Magnum	Matrix	GPS 240	Dynafix	Maxi
Ø 20			1 kg						
Ø 25	0.5 kg								
Ø 30		1 kg							
□ 52-54				5 kg	5 kg				
□ 54-Ø75				10 kg	10 kg				
Ø 110-116				50 kg	50 kg	50 kg			
Ø 142-185				50 kg	100 kg	100 kg			
□ 150X150									500 kg
Ø 220-260					100 kg	200 kg			
Ø 256							150 kg		
□ 240-300							150 kg		
280-400								250 kg	
				· •		. ↑			
	۲		ł			0		· ···	


Above list is only a rough guidance which may deviate between article number of pallets as well as individual application. Please check with local 3R representative for more detailed confirmation.

# Macro



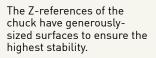


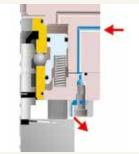
The references of the pallet are created directly in the pallet and on a single plane. There are no loose parts to be installed and adjusted by the user.



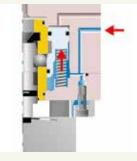
The X and Y references of the chuck are made of cemented carbide.



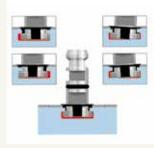




The Z-references are automatically air-blast cleaned, through nozzles in the Z-references of the chuck.



Turbo locking. Extra locking force is provided by airblast cleaning air which is automatically diverted to the locking piston when the Z-references seal against each other.



Drawbar with floating bayonet fitting. No traction forces, ultimate accuracy.



The lip edge of the pallet is angled to match the angle of the boss. This maximises the mating surface area between the parts, resulting in precision alignment, minimal wear and enduring precision.

# **VDP** (Vibration-Damped Palletisation)

- ... reduces cutting forces by up to 25%. Lower cutting forces gives lower power consumption and less tool wear.
- ... lengthens tool life tool wear by up to 30%, giving lower tool costs.
- ... lengthens the life of the machine spindle. Less vibration in the machine spindle extends the life of the spindle by at least 30%.
- ... gives shorter lead times. VDP allows machining with higher cutting data better utilisation of the existing machine capacity. A 30 % capacity increase is within your reach.


With conventional chucks, vibrations of the workpiece caused by the dynamic forces due to the action and rotation of the cutting tool. Restrictions therefore have to be imposed on the rotation speed and feed rate of the cutting tool, to prevent instability and to achieve the necessary surface quality.

#### Advantages of a damped chuck

After intensive research into the dynamics of chuck systems, machine tool maker System 3R has developed and patented a chuck with vibrationdamped palletisation (VDP). By reducing the vibrations of the workpiece and a considerable proportion of the vibrations of the cutting tool, the VDP technology improves the dynamics of the entire metal cutting process. This means that machine tools can be operated at higher speeds with greater accuracy and at the same time with less wear. Workpieces can usually be produced in a single operation within strict dimensional tolerances and with a surface quality in the micrometer range – a millionth of a metre.

- + Higher material removal rate improves productivity.
- + Better surface finish reduces the need for finishing.
- + Less tool wear extends the life of the cutting tools.
- + Less vibration in the machine spindle.
- + Better dimensional accuracy gives fewer rejects.
- + Greater scope for machining difficult materials and complex shapes.
- + Shorter lead times thanks to a higher material removal rate.
- + Lower noise level during machining.





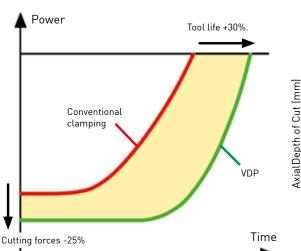
**Example Micro Milling:** VDP advantages: The electrode Aspect Ratio  $(L/ \emptyset)$  was doubled with VDP. Dimensions:  $\emptyset$  0.134 mm, length 4.8 mm

# Increase your capacity with > +30%

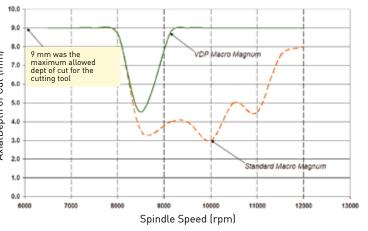


WITH

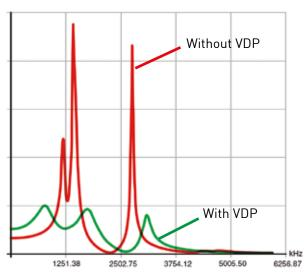




WITHOUT



Less tool wear extends the life of the tools = increased revenue.



The diagram shows the effect on the oscillation amplitude when machining with the workpiece clamped conventionally and in a damped chuck.

Process Stability Analysis (Swiss machine tool manufacturer)

Cutting Speed (RPM)	Axial Depth of Cut (mm)		Increase in removal rate due to VDP (%)
	Magnum Std	Magnum VDP	
8500	3.5	4.5	28.6
9000	4.0	9.0*	125
10000	3.0	9.0*	200

\*Depth of cut is limited by the cutting tool used for the tests and not by the VDP.

# **MacroJunior & MacroCombi**

- ... gives extreme flexibility
- ... one chuck, two systems
- ... reduces setting-up times.
- ... ensures precision and quality
- ... is suitable for automatic changing with System 3R's automation program.

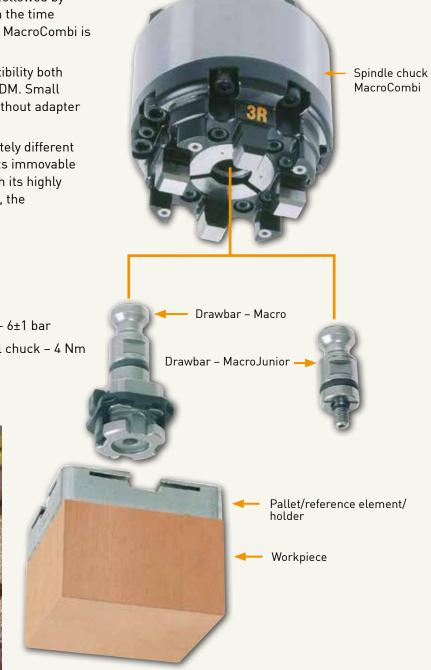
MacroCombi profitability in tool manufacturing is determined largely by the extent to which machine downtime can be minimised. A reference system which allows presetting away from the machine – followed by super-rapid tooling-up in the machine when the time comes – is a highly efficient way of working. MacroCombi is such a reference system.

The MacroCombi system offers extreme flexibility both in electrode production and in die-sinking EDM. Small and large electrodes in the same chuck – without adapter elements!

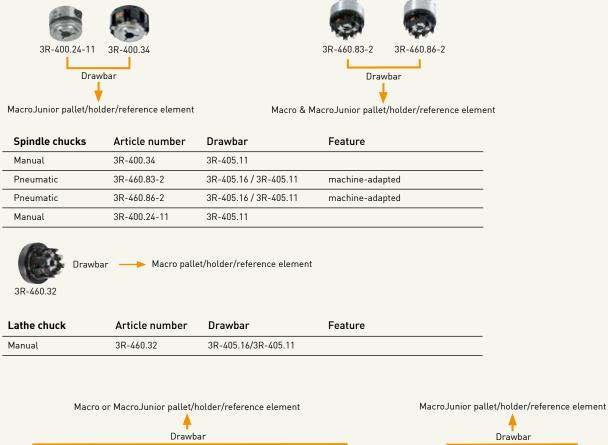
The MacroCombi chucks accept two completely different types of electrode holder. Both Macro with its immovable stability and precision, and MacroJunior with its highly economical holders. The limitations are few, the possibilities many.

- + Clamping force 5000 N
- + Fixed index positions Macro 4x90° and MacroJunior 3x120°
- + Required air pressure, pneumatic chuck 6±1 bar
- + Recommended tightening torque, manual chuck 4 Nm





# MacroJunior & MacroCombi – Chucks





3R-400.34 3R-400.24-11 3R-SP19143

Table chucks	Article number	Drawbar	Feature
Manual	3R-460.31-5	3R-405.16 / 3R-405.11	horizontal and vertical
Manual	3R-460.34	3R-405.16 / 3R-405.11	
Manual	3R-460.37	3R-405.16 / 3R-405.11	
Pneumatic	3R-460.46	3R-405.16 / 3R-405.11	
Manual	3R-400.34	3R-405.11	
Duilt in chucks	Antiala numban	Drewhen	Feature

3R-460.46

3R-SP18286 3R-SP19047

-eature

3R-460.34

3R-460.37

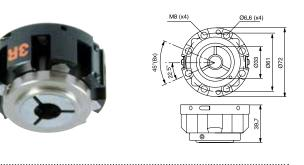
3R-460.31-5

# MacroJunior – Chucks

#### Manual chuck, MacroJunior, 3R-400.34

For mounting in the machine spindle by means of 3R-A11489, or on the machine table by means of 3R-A19724 or alternatively 3R-A21944, or in a fixture.

- Required drawbar 3R-405.11
- Fixed index positions 3x120°
- Weight 1.6 kg.



#### Pneumatic chuck, MacroJunior, 3R-410.1-M

For mounting on the machine spindle or in a fixture on the machine table.

- Required drawbar 3R-405.11
- Required air pressure 6±1 bar
- Fixed index positions 3x120°
- Air-blast cleaning of Z-references
- Turbo locking
- Weight 1.5 kg.



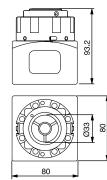


#### Manual chuck, MacroJunior, 3R-410.31-5

Chuck in High Performance version. Five ground surfaces for vertical or horizontal mounting on the machine table.

- Required drawbar 3R-405.11
- Fixed index positions 3x120°
- Weight 3.5 kg.





Ø80

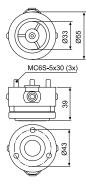
Ø42

M5(4X)

#### Manual chuck, MacroJunior, 3R-400.24-11

- For mounting on machine spindle.
- Required drawbar 3R-405.11
- Fixed index positions 3x120°
- Weight 0.8 kg.





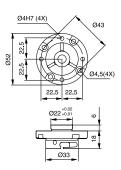


#### Manual chuck, MacroJunior, 3R-SP19143

Stainless steel chuck with ground flange Ø22x6 mm for mounting in a fixture or the WEDM system. Axial locking screw with channel for flushing through the electrode.

- Fixed index positions 3x120°
- Weight 0.8 kg.



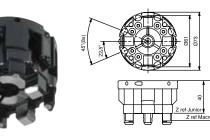


# MacroCombi – Chucks

#### Manual chuck, MacroCombi, 3R-460.34

For mounting in the machine spindle by means of 3R-A11489, or on the machine table by means of 3R-A19724 or alternatively 3R-A21944, or in a fixture.

- Required drawbar for Macro holder 3R-405.16
- Required drawbar for MacroJunior holder 3R-405.11
- Weight 1.8 kg



.....

**Ø** 

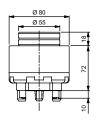
#### Pneumatic chuck, MacroCombi, 3R-460.83-2

Pneumatic chuck for mounting directly on the machine spindle. All X/Y/Z references in hardened and ground steel.

Note: When ordering state machine make and type.

- Four M6 clearance holes 67x20 mm
- Required drawbar for Macro holder 3R-405.16
- Required drawbar for MacroJunior holder 3R-405.11
- Required air pressure 6±1 bar
- Air-blast cleaning of the Z-references
- Flushing connection
- Weight 2.1 kg







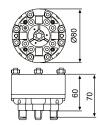
#### Pneumatic chuck, MacroCombi, 3R-460.86-2

Pneumatic chuck for mounting directly on the machine spindle. All X/Y/Z references in hardened and ground steel.

Note: When ordering state machine make and type.

- Four M6 clearance holes, 67x20 mm and four M5 clearance holes, 63x26 mm
- Required drawbar for Macro holder 3R-405.16
- Required drawbar for MacroJunior holder 3R-405.11
- Required air pressure 6±1 bar
- Air-blast cleaning of the Z-references
- Flushing connection
- Weight 1.9 kg







# MacroCombi – Chucks

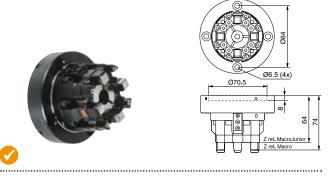
#### Manual lathe chuck, MacroCombi, 3R-460.32

- For mounting on a lathe taper.
- Required drawbar for Macro holder 3R-405.16
- Required drawbar for MacroJunior holder 3R-405.11
- Weight 2.0 kg.

#### Manual chuck, MacroCombi, 3R-460.31-5

Chuck in HighPerformance version. Five ground surfaces for vertical or horizontal mounting on the machine table.

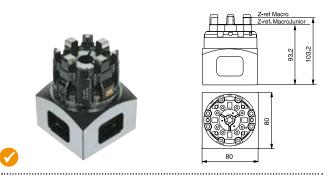
- Required drawbar for Macro holder 3R-405.16
- Required drawbar for MacroJunior holder 3R-405.11
- Weight 3.5 kg.



#### Manual chuck, MacroCombi, 3R-460.37

The locking mechanism is operated by a removable handle.

- Required drawbar for Macro holder 3R-405.16
- Required drawbar for MacroJunior holder 3R-405.11
- Weight 4.5 kg.

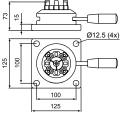


### Pneumatic chuck, MacroCombi, 3R-460.46

Pneumatic chuck with integral air unit.

- Required drawbar for Macro holder 3R-405.16
- Required drawbar for MacroJunior holder 3R-405.11
- Required air pressure 6±1 bar
- Air-blast cleaning of Z-references
- Turbo locking
- Weight 4.4 kg.



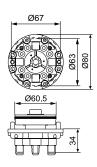


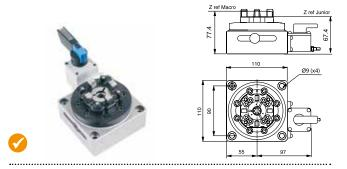
#### Pneumatic chuck, MacroCombi, 3R-SP18286

Pneumatic chuck for building-in, for example in a fixture, dividing head or B-axis.

- Required drawbar for Macro holder 3R-405.16
- Required drawbar for MacroJunior holder 3R-405.11
- Required air pressure 6±1 bar
- Air-blast cleaning of the Z-references
- Turbo locking
- Weight 1.1 kg





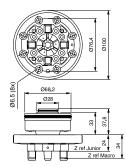


#### Pneumatic chuck, MacroCombi, 3R-SP19047

Pneumatic chuck for building-in, for example in a fixture, dividing head or B-axis.

- Required drawbar for Macro holder 3R-405.16
- Required drawbar for MacroJunior holder 3R-405.11
- Required air pressure 6±1 bar
- Air-blast cleaning of Z-references
- Turbo locking
- Weight 2.1 kg.





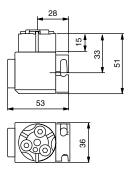
# MacroJunior – Chuck adapter

# Manual chuck adapter 90°, Junior-Junior, 3R-467.9-1

For horizontal mounting of MacroJunior holders. Screw locking. Note: For EDM machining only.

- Fixed index positions 3x120°
- Weight 0.6 kg.





# MacroJunior – Pallets & Holders



Workpiece/electrode

Holders	Article number	Feature
Sintered pallet Ø25 mm MacroJunior	3R-491E	
Sintered pallet Ø25 mm MacroJunior	3R-491E-HP	parallel ground
Holder Ø26 mm MacroJunior	3R-461-8.8-HP	parallel-ground. Journal Ø8.8 mm
Holder Ø28 mm MacroJunior	3R-465.1E-A	taper
Collet chuck ETS10, MacroJunior	3R-469-10	Ø0.1-10 mm
Collet chuck ER16, MacroJunior	3R-469-16	Ø0.5-10 mm
Holder, MacroJunior	3R-465-LE	Ø4-8 or <8x18 mm

# MacroJunior – Pallets & Holders

#### Pallet 25 mm, MacroJunior, 3R-491E

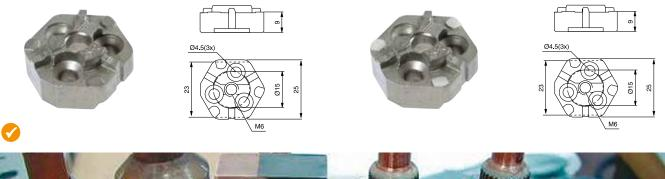
For copper or graphite electrodes. NOTE: The electrode is installed with screw and adhesive assembly, or alternatively brazing.

- Adapted for automatic changing
- Supplied in sets of 30.

#### Ground pallet 25 mm, MacroJunior, 3R-491E-HP

Top and bottom faces parallel-ground to within 0.002 mm. NOTE: The electrode is installed with screw and adhesive assembly, or alternatively brazing.

- Adapted for automatic changing
- Supplied in sets of 30.





#### Holder with journal, 3R-461.1E-GA

Journal  $\emptyset10x10$  mm. Intended mainly for graphite electrodes. To be mounted on 3R-491E with three MFT4x12 screws and adhesive.

• Supplied in sets of 30.

#### Plate 5.5 mm, 3R-SP19270

Used in combination with 3R-491E when electrode blanks are mounted with adhesive and screws\*. Permits mounting in MacroCombi chucks.

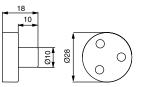
- Supplied in sets of 30
- \*Accessory 3R-PI4.5x25E.

#### Plate 10 mm, 3R-SP19269

Used in combination with 3R-491E when soldering round (<50 mm) or square (<40 mm) copper blanks. Permits mounting in MacroCombi chucks.

- Supplied in sets of 30
- Accessory 3R-MFT4x16E.











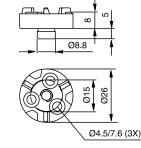
# MacroJunior – Holders

#### Holder 25 mm, MacroJunior, 3R-461-8.8-HP

Upper and lower faces ground parallel within 0.002 mm. Locating pin Ø8.8 mm (0/0.05 mm).

.....

- Not intended for automatic changing
- Supplied singly.



#### Collet chucks, MacroJunior

#### 3R-469-10

- For collets ETS10
- Electrode sizes 0.1-2 mm
- Building-in height 47 mm
- Weight 0.1 kg.

#### 3R-469-16

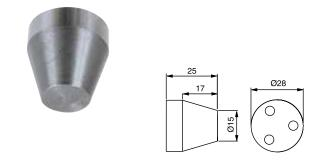
- For colles ER16
- Electrode sizes 0.5-10 mm
- Building-in height 59.5 mm
- Weight 0.2 kg.



#### Holder with taper, 3R-465.1E-A

The taper is machined suitably for attaching very small electrodes. To be mounted on 3R-491E with three screws MFT4x12.

• Supplied in sets of 30.



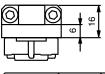
------

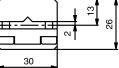
#### Holder, MacroJunior, 3R-465-LE

For round electrodes Ø4-8 mm or square < 8x18 mm, and with maximum height 30 mm.

• Supplied in sets of 5.









# MacroJunior & MacroCombi – Accessories

#### 3Ready-to-Run, 3R-494-XXX

Blanks mounted on MacroJunior holders for the manufacture of electrodes. The stock range is matched to local preferences and ways of working. This applies to electrode materials, different grades of graphite and copper, and to dimensions. Contact your local 3R representative for further information.

The Vällingby factory can supply holders with factory-mounted copper blanks in sets of ten, as shown in the table.



#### Drawbar, 3R-405.11E

Drawbar Ø15 mm to mount MacroJunior holders in chucks 3R-400.XX and 3R-460.XX.

• Supplied in sets of 10.

**Check ruler, 3R-406.11** For setting angular positions and for centring.

• Measuring length 60 mm.

#### Article number 3R-494-D10x50 3R-494-D12x50 3R-494-D22x50 3R-494-D26x50 3R-494-D26x50 3R-494-D32x50 3R-494-D40x50 3R-494-D50x50 3R-494-S12x50 3R-494-S22x50

3R-494-S26x50

3R-494-S32x50

3R-494-S40x50

3R-494-32x22x50

3R-494-40x22x50

#### Dimensions

Round blank Ø10x50 mm Round blank Ø12x50 mm Round blank Ø16x50 mm Round blank Ø22x50 mm Round blank Ø26x50 mm Round blank Ø32x50 mm Round blank Ø40x50 mm Square blank 250x50 mm Square blank 22x22x50 mm Square blank 26x26x50 mm Square blank 32x32x50 mm Square blank 32x22x50 mm Square blank 32x22x50 mm

#### Check mandrel, 3R-406.23

Check mandrel with ground C-reference.

Measuring length 50 mmWeight 0.6 kg.

#### Drawbar, 3R-405.16E

Drawbar Ø15 mm to mount Macro holders in chucks 3R-460-XX.

• Supplied in sets of 10.





#### .....

#### Fixed measuring probes

#### 3R-US400.3

For machines with measurement cycle function.

- Measuring ball Ø3 mm
- Overall length 102 mm
- Weight 0.3 kg.

#### 3R-US400.5

For machines with measurement cycle function.

- Measuring ball Ø5 mm
- Overall length 103 mm
- Weight 0.3 kg.





.....



### MacroJunior & MacroCombi – Accessories

#### TORX screwdriver, 3R-333-T20

For screws 3R-PI4.5x20E and 3R-PI4.5x25E.

#### Torque wrench, 3R-614-04

For manual MacroJunior and MacroCombi chucks. Also for 3Refix mandrels Ø10 mm, 3R-901-10E.

• 4 Nm.



# TORX screws M4, 3R-MFT4x12E

For mounting electrode blanks.

• Length 12 mm

A

• Supplied in sets of 100, including a TORX screwdriver.

# Self tapping TORX-screws, 3R-PI4.5x20E

A

- For mounting electrode blanks.
- Length 20 mm

.....

• Supplied in sets of 100.

# Self tapping TORX-screws, 3R-PI4.5x25E

- For mounting electrode blanks.
- Length 25 mm
- Supplied in sets of 100.

.....



#### Soldering kit, 3R-404-25

For soldering electrode blanks on 3R-491E or 3R-SP19269.

- Supplied with flux.
- Supplied in sets of 100.

Cassette insert, 3R-650/8-JR

For storing MacroJunior holders in 3R-650/8x5 and 3R-150/5.

• Supplied in sets of 8.





### MacroJunior & MacroCombi – Kit & accessories

#### User kit, 3R-468.31-S

3R-405.11 3R-405.16 3R-460.31-5 3R-465-L 3R-465-V 3R-491 3R-651.7-S 3R-656.1 3R-658.1-S 3R-658.2-S 3R-658.4-S 3R-333-T20 3R-PI4.5x20 3R-PI4.5x20	Drawbar, MacroJunior Drawbar, Macro Manual table chuck, Macro Holder, MacroJunior Holder, MacroJunior Reference element, 54x54 mm, Macro Check ruler, Macro Intermediate plate, 54x54 mm, Macro Holder, 54x54 mm, Macro Holder, 54x54 mm, Macro Screwdriver, TORX TORX screw Torque wrench, 4 Nm	x5 x5 x1 x2 x30 x6 x1 x2 x2 x2 x2 x1 x100 x1
---	--	---



## **V**

#### Splash guard, 90027.02

Intended for MacroCombi chucks. Can also be used as a cover for unused chucks.

#### Ring with code carrier, 3R-863.25-10

With pre-programmed unique identity, designed for MacroJunior 25 mm, 3R-491E.

• Supplied in sets of 10.

.....





# V

### Add-on kit, 3R-SSP115-Jun

Add-on kit for 3R-SSP115-BASE.



#### Clamping force meter kit, 3R-SSP115-BASE

For both pneumatic and manual chucks. This stand alone unit in combination with individual drawbars or drawbar kits, able to cover MacroJunior, Macro, MacroMagnum and Dynafix.

Note: Require drawbars with bayonet interface similar to 3R-605.1.

- Add-on kit for use in MacroJunior, 3R-SSP115-JUN
- Operating temp. +10 to +40° C
- Gauge size Ø90x47 mm
- Working range 1-22 kN
- Deviation ± 0.1 kN.Weight:
- Display 0.34 kg. Gauge 1.3 kg.



# MacroJunior & MacroCombi – Accessories

#### Lathe taper, 3R-TXXXX

Taper attachment for mounting chucks in taper spindles. Note: Manufactured on request. State machine type, taper (1), drawbar thread (2) and which 3R chuck is to be mounted. Use the order form at the end of the catalogue.

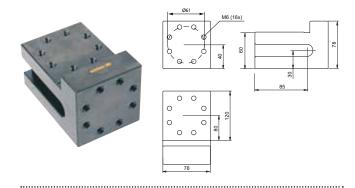
#### Angle shelf, 3R-A21944

For vertical or horizontal mounting of 3R-400.34, 3R-460.34 and 3R-600.24-S on the machine table. Intended for milling Note: Chuck to be ordered separately.




#### Adapter plate, 3R-A19724

For mounting of 3R-400.34, 3R-460.34 and 3R-600.24-S on machine table. Supplied with fixing screws for chuck and table.



#### Air unit, 3R-611.46

Unit for operation of pneumatic chucks. Three positions – open/neutral/closed.



21 System 3R tooling for electrode manufacturing & EDMing

# **MacroStd & MacroHP**

#### Macro...

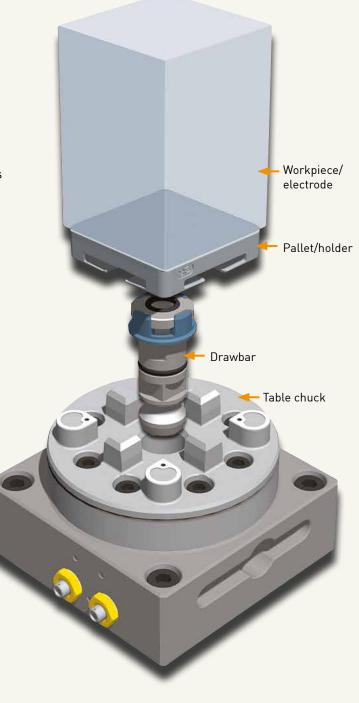
- ... reduces setting-up times.
- ... ensures precision and quality.
- ... has automatic air-blast cleaning of the references in the pneumatic chucks.
- ... has higher locking force in the pneumatic chucks turbo locking.
- ... has references of cemented carbide or hardened ground steel.
- ... is suitable for automatic changing with System 3R's automation program.

If you want to compete in the global manufacturing industry, you need to study every aspect of efficiency. It's a matter of extracting the highest possible number of spindle-hours from each machine, every day of the week. And here, the importance of a high-class reference system can never be over-estimated. A reference system which reduces setup times to a few minutes.

Macro is such a reference system. A system that minimises the throughput time, and which, thanks to its accuracy, practically eliminates rejects. A system that increases flexibility and profitability. A system that increases competitiveness and ensures the success of its users.

Among users world wide, the Macro system is a byword for precision. And with good reason, since very single Macro product is thoroughly checked before it is dispatched. But precision can be graded too. The Macro products are therefore "classified" in terms of accuracy, material and life – but always with full compatibility – as Standard, High Performance and Nano. Even so, it's worth remembering that the accuracy of a system is determined by the product with the lowest classification.

- Repetition accuracy: MacroNano – within 0.001 mm MacroHighPerformance – within 0.0015 mm MacroStandard – within 0.002 mm
- + Locking force 6000 N
- + Fixed index positions 4x90°
- + Required air pressure, pneumatic chuck 6±1 bar
- + Recommended tightening torque, manual chuck 6 Nm
- + Recommended max workpiece weight 50 kg.



Chucks	Article number	Drawbar	Feature
Manual Std	3R-600.24-S	3R-605.2	ground rear face
Manual Std	3R-600.28-S	3R-605.2	ground rear face
Pneumatic Std	3R-600.84-30	3R-605.1	machine-adapted
Pneumatic Std	3R-600.86-30	3R-605.1	machine-adapted
Pneumatic Std	3R-600.EX8	3R-605.1	machine-adapted









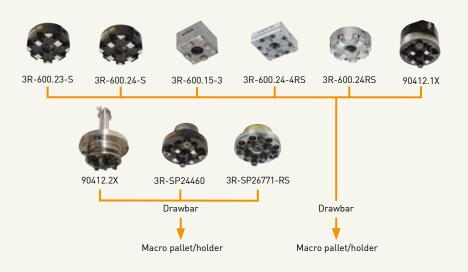
3R-600.EX8



Drawbar

Macro pallet/holder

Chucks	Article number	Drawbar	Feature
Manual Std	3R-600.23-S	3R-605.2	Mounting flange, 6 Nm, Ø75 mm
Manual Std	3R-600.24-S	3R-605.2	Ground back face, 6 Nm, Ø75 mm
Pneumatic HP	3R-600.15-3	3R-605.2	Rust resistant, 🛛 56 mm
Manual HP	3R-600.24-4RS	3R-605.2	Rust resistant, Ø 70 mm
Manual HP	3R-600.24RS	3R-605.1 / 3R-605.4	Rust resistant, Ø75 mm
Pneumatic Std	90412.1X	3R-605.1 / 3R-605.4	with swivel, low speed
Pneumatic HP	90412.2X	3R-605.1 / 3R-605.4	with swivel, low speed
Pneumatic Std	3R-SP24460	3R-605.1 / 3R-605.4	
Pneumatic HP	3R-SP26771-RS	3R-605.1 / 3R-605.4	rust-resistant

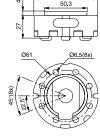


#### Manual chuck, MacroStd, 3R-600.23-S

Cast chuck with mounting flange for mounting on the machine spindle or in a fixture.

- Required drawbar 3R-605.2
- Tightening torque 6 Nm
- Fixed index positions 4x90°
- Flushing connection
- Weight 0.7 kg.

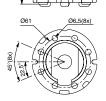




#### Manual chuck, MacroStd, 3R-600.24-S

Cast chuck with ground back face for mounting on the machine spindle with 3R-A11489 or in a fixture on the machine table.

- Required drawbar 3R-605.2
- Tightening torque 6 Nm
- Fixed index positions 4x90°
- Flushing connection
- Weight 0.7 kg.



.....

#### Manual chuck, MacroStd, 3R-SP15055

Cast chuck with ground flange for installation in fixture/plate.

- Required drawbar 3R-605.2
- Tightening torque 6 Nm
- Fixed index positions 4x90° ٠
- Flushing connection
- Weight 0.7 kg.



#### Manual chuck, MacroHP, 3R-600.24-4RS

Rust resistant chuck for Macro holder. Mounts on a suitable fixture.

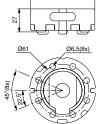
Ø6.5 (8x)

00

.....

- ٠ Required drawbar 3R-605.2RS
- Tightening torque 6 Nm
- Fixed index positions 4x90°
- Grinded front edge
- Rust resistant
- Weight 1 kg.

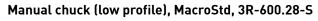




#### Manual chuck, MacroHP, 3R-600.24RS

Rust resistant manual chuck designed for permanent mounting.

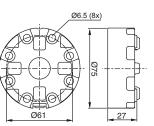
- Required drawbar 3R-605.2RS
- Tightening torque 6 Nm
- Fixed index positions 4x90°
- Clamping force 6000 N
- Rust resistant
- Weight 0.7 kg.



Cast chuck with ground back face for mounting on the machine spindle. Also suitable in a fixture on the machine table or with adapterplate 3R-A26488.

- Required drawbar 3R-605.2 ٠
- Tightening torque 6 Nm
- Fixed index postions 4x90°
- Flushing connection
- Weight 1.1 kg.





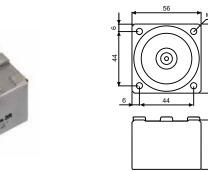




#### Pneumatic chuck, MacroHP, 3R-600.15-3

Rust resistant pneumatic chuck for permanent mounting on the machine table.

- Drawbar 3R-605.2RS included
- Fixed index positions 4x90°
- Required air pressure 6±1 bar
- Rust resistant
- Weight 0.8 kg.



#### Pneumatic chuck, MacroStd, 3R-SP24460

Pneumatic chuck for building-in, for example in a fixture, dividing head or B-axis.

- Required drawbar 3R-605.1 or 3R-605.4
- Fixed index positions 4x90°
- Required air pressure 6±1 bar
- Air-blast cleaning of Z-references
- Turbo locking
- Weight 1.8 kg.

#### Pneumatic chuck, MacroStd, 90412.1X

Pneumatic added-on chuck with swivel surrounding unit.

- For low RPM
- Machine adapted.

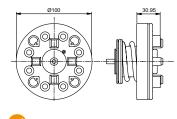


### Pneumatic chuck, MacroStd, 3R-SP26771

Pneumatic chuck for building-in, for example on machine spindle or fixture.

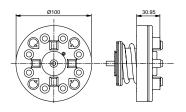
.....

- Required drawbar 3R-605.1 or similar
- Fixed index positions 4x90°
- Carbide XY-references
- Required air pressure 6±1 bar
- Air-blast cleaning of Z-references
- Turbo locking
- Weight 2 kg.





₽

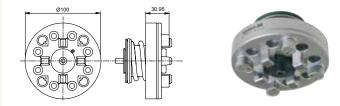




### Pneumatic chuck, MacroHP, 3R-SP26771-RS

Rust resistant pneumatic chuck for building-in, for example in a fixture, dividing head or B-axis.

- Required drawbar 3R-605.1RS
- Fixed index positions 4x90°
- Required air pressure 6±1 bar
- Carbide XY-references
- Air-blast cleaning of Z-references
- Turbo locking
- Rust resistant
- Weight 1.8 kg.



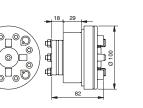




#### Pneumatic chuck, MacroHP, 3R-600.84-3

Pneumatic chuck for permanent mounting in the machine spindle.

- Required drawbar 3R-605.1
- Fixed index positions 4x90°.
- Required air pressure 6±1 bar.
- Four M6 clearance holes, Ø 45 mm
- Air-blast cleaning of Z-references.
- Flushing connection
- Turbo locking.
- Carbide XY-References
- Weight 2.4 kg.





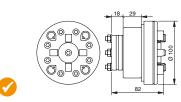




# Pneumatic chuck, MacroStd, 3R-600.84-30

Pneumatic chuck for permanent mounting in the machine spindle. Note: X/Y/Z references of hardened and ground steel, larger Z-references. Note: When ordering state machine make and type.

- Required drawbar 3R-605.1
- Required air pressure 6±1 bar
- Fixed index positions 4x90°
- Four M6 clearance holes, Ø 45 mm
- Air-blast cleaning of the Z-references
- Flushing connection
- Turbo locking
- Weight 2.4 kg.







#### Pneumatic chuck, MacroHP, 90412.2X

Pneumatic built-in chuck with swivel in the back.

- For high RPM
- Machine adapted.



#### Pneumatic chuck, MacroHP, 3R-600.86-3

Pneumatic chuck for permanent mounting in the machine spindle.

.....

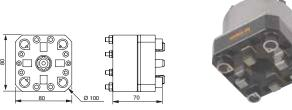
- Required drawbar 3R-605.1
- Required air pressure 6±1 bar.
- Fixed index positions 4x90°.
- Air-blast cleaning of Z-references.
- Turbo locking.
- Carbide XY-References
- Weight 1.8 kg.




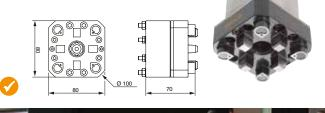
#### Pneumatic chuck, MacroStd, 3R-600.86-30

Pneumatic chuck for permanent mounting in the machine spindle. Note: When ordering state machine make and type. Note: X/Y/Z references of hardened and ground steel, larger Z-references.

- Required drawbar 3R-605.1
- Required air pressure 6±1 bar
- Fixed index positions 4x90°
- Four M6 clearance holes, 67x20 mm and four M5 clearance holes, 63x26 mm
- Air-blast cleaning of the Z-references
- Flushing connection
- Turbo locking
- Weight 1.8 kg.










Lathe chucks	Article number	Drawbar	Feature
Manual Std	3R-600.22	3R-605.2	Mounting flange
Manual HP	3R-600.20	3R-605.1 / 3R-605.4	Carbide references, 4 Nm
Pneumatic Std	3R-600.1-30	3R-605.1 / 3R-605.4	



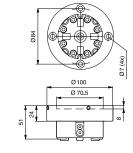
3R-600.1-30

Table chucks	Article number	Drawbar	Feature
Manual Std	3R-610.21	3R-605.2	horizontal and vertical, 6 Nm
Manual Std	3R-610.21-S	3R-605.2	horizontal and vertical, 6 Nm
Manual Std	90842	3R-605.1	horizontal and vertical, 6 Nm
Manual VDP	3R-600.24-V	3R-605.2	vibration-damped, 6 Nm, Ø75 mm
Manual Std	3R-600.28-S	3R-605.2	low profile, 6 Nm, Ø100 mm
Manual Std	3R-600.24-S	3R-605.2	6 Nm, Ø75 mm
Pneumatic Std	3R-610.46-30	3R-605.1 / 3R-605.4	horizontal and vertical
Pneumatic HP	3R-600.15-3	3R-605.2RS	rust resistant
Pneumatic Std	3R-600.10-30	3R-605.1 / 3R-605.4	
Pneumatic HP	3R-600.10-3	3R-605.1 / 3R-605.4	
Pneumatic HP	3R-600.10-3RS	3R-605.1RS	rust resistant
Pneumatic Std	3R-600.14-30	3R-605.2	low profile
Pneumatic HP	3R-610.19	3R-605.1 / 3R-605.4	horizontal and vertical. 3Refix Ø20
Pneumatic VDP	3R-600.1-30V	3R-605.1 / 3R-605.4	vibration-damped
Pneumatic Std	3R-602.81	3R-605.10	low profile
Pneumatic HP	3R-602.81RS	3R-605.10	low profile, rust-resistant
Pneumatic Std	3R-610.4	3R-605.2	horizontal and vertical, vernier scale
Pneumatic VDP	3R-602.10-V	3R-605.2	vibration-damped
Pneumatic VDP	90716.09	3R-605.1 / 3R-605.4	vibration-damped
Pneumatic Std	3R-640.14-30	3R-605.2	4 Macro chucks



#### Manual lathe chuck, MacroStd, 3R-600.22

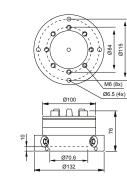
- With setting screws for centring.
- Required drawbar 3R-605.2
- Tightening torque 6 Nm
- Fixed index positions 4x90°
- Weight 2.1 kg.



#### Pneumatic chuck, MacroStd, 3R-600.1-30

Pneumatic chuck for permanent mounting on the machine spindle or onto the machine table.

- Required drawbar 3R-605.1
- Fixed index positions 4x90°
- Turbo locking
- Weight 4 kg.



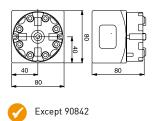
#### Manual chuck, MacroStd, 3R-610.21-S

Two ground faces for vertical or horizontal mounting on the machine table.

- Required drawbar 3R-605.2
- Tightening torque 6 Nm
- Fixed index positions 4x90°
- Flushing duct
- Weight 3.5 kg

#### 90842

• Required drawbar 3R-605.1, otherwise as 3R-610.21-S.



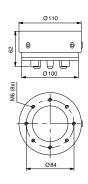


#### Manual chuck, MacroHP, 3R-600.20

For mounting on the machine spindle with 3R-A3620 or on a lathe taper with centring ring 3R-612.6.

- Required drawbar 3R-605.1 or 3R-605.4
- Tightening torque 4 Nm
- Fixed index positions 4x90°
- Carbide XY references
- Weight 3.6 kg.



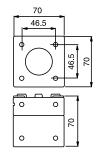


#### Manual chuck, MacroStd, 3R-610.21

Three ground faces for vertical or horizontal mounting on the machine table.

- Required drawbar 3R-605.2
- Tightening torque 6 Nm
- Fixed index positions 4x90°
- Flushing duct
- Weight 2.2 kg.



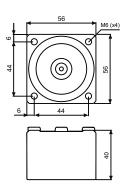


#### Pneumatic chuck, MacroHP, 3R-600.15-3

Pneumatic chuck for permanent mounting on the machine table.

- Drawbar 3R-605.2RS included
- Fixed index positions 4x90°
- Required air pressure 6±1 bar
- Rust resistant
- Weight 0.8 kg.





#### Pneumatic chuck (low profile), MacroStd, 3R-602.81

Pneumatic chuck for permanent mounting on the machine table.

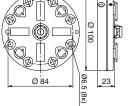
- Required drawbar 3R-605.10
- Required air pressure 6±1 bar
- Fixed index positions 4x90° •
- Weight 1 kg.

#### Pneumatic chuck (low profile), MacroHP, 3R-602.81RS

Pneumatic chuck for permanent mounting on the machine table.


- Required drawbar 3R-605.10
- Clamping force 6000 N
- Fixed index positions 4x90°
- Air-blast cleaning of Z-references
- Rust resistant
- Weight 1 kg.

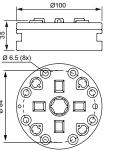




#### Pneumatic chuck (low profile), MacroStd, 3R-600.14-30

- Pneumatic chuck for permanent mounting on the machine table.
- Required drawbar 3R-605.2
- Required air pressure 6±1 bar
- Fixed index positions 4x90°
- Weight 2 kg.





35

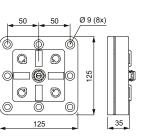
Ø 84

#### Pneumatic chuck, VDP, 3R-602.10-V

Pneumatic vibration-damped chuck, low-profile version for permanent mounting on the machine table.

- Required drawbar 3R-605.10
- Required air pressure 6 ±1 bar
- Fixed index positions 4x90°
- Air-blast cleaning of the Z-references
- Turbo locking.





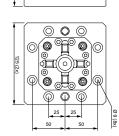
#### Pneumatic chuck, VDP, 90716.09

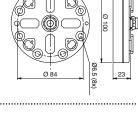
Pneumatic vibration-damped chuck for permanent mounting on the machine table.

- Required drawbar 3R-605.1 or 3R-605.4
- Required air pressure 6 ±1 bar
- Fixed index positions 4x90°
- Air-blast cleaning of the Z-references
- Turbo locking
- Weight 6 kg.











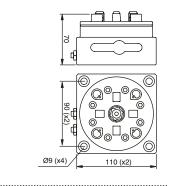
For vertical or horizontal mounting on the machine table.

- Required drawbar 3R-605.2
- Fixed index positions 24x15°
- Vernier scale
- Weight 5.5 kg.

#### Pneumatic chuck, MacroHP, 3R-600.10-3

Pneumatic chuck locked/opened with air gun.

- Required drawbar 3R-605.1 or 3R-605.4
- Required air pressure 6±1 bar ٠
- Fixed index positions 4x90° •
- Air-blast cleaning of the Z-references
- Carbide XY-References ٠
- Turbo locking
- Weight 4.4 kg.



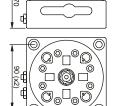
#### Pneumatic chuck, MacroStd, 3R-600.10-30

Pneumatic chuck locked/opened with air gun.

- Required drawbar 3R-605.1 or 3R-605.4
- All references of hardened and ground steel •
- Required air pressure 6±1 bar
- Fixed index positions 4x90°
- Air-blast cleaning of the Z-references
- Turbo locking
- Weight 4.4 kg.







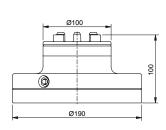
Ø9 (x4) 110(x2)

#### Pneumatic chuck, VDP, 3R-600.1-30V

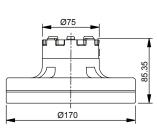
Pneumatic vibration-damped chuck.

- Required drawbar 3R-605.1 or 3R-605.4
- Required air pressure 6 ±1 bar
- Fixed index positions 4x90° •
- Air-blast cleaning of the Z-references ٠
- Turbo locking
- Weight 6 kg.







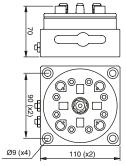


#### Pneumatic chuck, MacroHP, 3R-600.10-3RS

Pneumatic chuck locked/opened with air gun.

- Required drawbar 3R-605.1RS
- Required air pressure 6±1 bar
- Fixed index positions 4x90° ٠
- ٠ Air-blast cleaning of the Z-references
- Carbide XY-References
- Turbo locking
- Rust resistant
- Weight 4.4 kg.



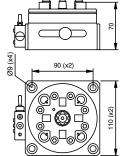


#### Pneumatic chuck, MacroStd, 3R-610.46-30

Pneumatic chuck for horizontal or vertical use.

- Required drawbar 3R-605.1 or 3R-605.4
- Required air pressure 6±1 bar
- Fixed index positions 4x90°
- Air unit included
- Weight 4.4 kg.



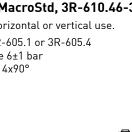


#### Manual chuck, VDP, 3R-600.24-V

Manual vibration-damped chuck, Ø170 mm.

- Required drawbar 3R-605.2
- Tightening torgue 6 Nm
- Building-in height 85 mm.
- Centre spacing 63 to 100 mm
- Weight 6 kg.








#### Pneumatic chuck, Macro Quad, 3R-640.14-30

For permanent mounting on the machine table. All connections from the side or back of the chuck.

- Required drawbar 3R-605.2 or similar
- Required air pressure 6±1 bar
- Fixed index positions 4x90°
- Permissible torque 135 mm
- Air-blast cleaning of the Z-references
- Solid X & Y-references
- Turbo locking
- Weight 10 kg.





#### Macro – Chuck adpaters Macro chuck Drawbar 3R-466.4033 3R-466.4033-XS 3R-466.10033 3R-466.15033 3R-652.9 3R-653 3R-653-S 3R-603.9 3R-446.11 3R-406.9 3R-SP29742 3R-SP29745 90476.01 90476.02 Drawbar Drawbar Capto C6 HSK-63A Mini MacroJunior pallet/holder MacroJunior pallet/holder Macro pallet/holder

Macro pallet/holder Macro pallet/holder Macro pallet/holder





.....

Dynafix chuck MacroMagnum chuck MacroMagnum chuck

Chuck adapters	Article number	Drawbar	Feature
Manual	3R-652.2	3R-605.2	100 mm
Manual	3R-652.9	-	90°. Locking screw with M6 drawpin
Manual	3R-653	-	Macro ► Mini, rust resistant
Manual	3R-653-S	-	Macro ► Mini
Manual	3R-603.9	-	Macro ► Mini 90°, rust resistant
Manual	3R-446.11	3R-405.11	Macro 🕨 MacroJunior
Manual	3R-466.4033	-	Macro ► MacroJunior. locking screw
Manual	3R-466.4033-S	-	Macro ► MacroJunior. locking screw
Manual	3R-406.9	-	Macro ► MacroJunior 90°. locking screw
Manual	3R-466.10033	-	Macro ► MacroJunior 100 mm. locking screw
Manual	3R-466.15033	-	Macro ► MacroJunior 150 mm. locking screw
Manual	3R-SP29742	-	Macro ► Capto C6, rust resistant
Manual	3R-SP29745	-	Macro ► HSK-63A, rust resistant
Pneumatic	90356.22	3R-605.1 / 3R-605.4	Dynafix 🕨 Macro
Pneumatic	90793	3R-605.1 / 3R-605.4	MacroMagnum ► Macro
Manual	90964	3R-605.2	MacroMagnum ► Macro

Drawbar

90964

## Macro – Chuck adpaters

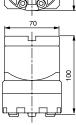
#### Manual chuck adapter, Macro-Macro, 3R-652.2

Distance adapter to extend the mache spindle. Mechanical clamping from the side.

- Required drawbar 3R-605.2
- Solid X & Y-references
- Height 100 mm
- Adapted for automatic changing
- Flushing duct
- Recommended clamping torgue 6 Nm
- Permissable torque: 135 Nm
- Weight 4.5 kg.







.....

#### Manual chuck adapter, Macro-Macro, 90476.02

Distance adapter to extend the mache spindle. Mechanical clamping from the side.

- Required drawbar 3R-605.2
- Solid X & Y-references
- Height 250 mm
- Adapted for automatic changing
- Flushing duct
- Recommended clamping torque 6 Nm
- Permissable torque: 135 Nm • Weight 9 kg.



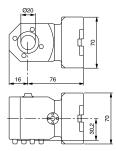
#### Manual chuck adapter 90°, Macro-Mini, 3R-603.9

------

For horizontal mounting of Mini holders in the Macro system.

- Rust resistant
- Flushing connection
- Weight 1.9 kg.





#### Manual chuck adapter, Macro-Macro, 90476.01

Distance adapter to extend the mache spindle. Mechanical clamping from the side.

- Required drawbar 3R-605.2
- Solid X & Y-references
- Height 200 mm
- Adapted for automatic changing
- Flushing duct
- Recommended clamping torgue 6 Nm
- Permissable torque: 135 Nm
- Weight 8 kg.

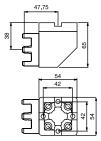


#### Manual chuck adapter 90°, Macro-Macro, 3R-652.9

For horizontal mounting of Macro holders. Supplied with drawbar for screw locking.

- Rust resistant
- Weight 2.4 kg.





33 System 3R tooling for electrode manufacturing & EDMing

# Macro – Chuck adapters

#### Manual chuck adapter, Macro-Mini, 3R-653-S


For mounting Mini holders in the Macro system.

- MacroStandard coupling
- Can be changed automatically
- Weight 1.3 kg.

#### Manual chuck adapter, Macro-Mini, 3R-653

For mounting Mini holders in the Macro system.

- MacroHP coupling
- Can be changed automatically
- Rust-resistant
- Weight 1.3 kg.



#### Manual chuck adapter, MacroMagnum-Macro, 90964

35

From MacroMagnum into Macro system. Chuck adapter with built-in Macro chuck.

- Requires drawbar 3R-605.2 or similar.
- Solid X & Y-References
- Recommended clamping torque 6 Nm
- Permissable torque 135 Nm
- Clamping force 6000 N
- Max load 50 kg to acquire accuracy 0.002 mm •

Manual adapter, Macro-Capto C6, 3R-SP29742

Access to clamping from underneath.

• Suitable for automatic changer.

• Rust-resistant

• Weight 1.5 kg.

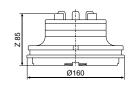
Torque wrench for optimal performance.

• Recommended clamping torque 30 Nm

• Weight 4.3 kg.





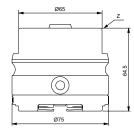


#### Manual adapter, Macro-HSK-63A, 3R-SP29745

Access to clamping from underneath. Torque wrench for optimal performance.

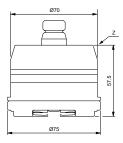
- Suitable for automatic changer.
- Recommended clamping torque 30 Nm
- Rust-resistant
- Weight 1.5 kg.

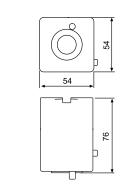




Ø160







#### 3R-682.600-A Chuck adapter with built-in pneumatic Macro chuck for mounting

in 3R-680.10-2A.

• Weight 4.5 kg.

# Macro – Chuck adapters

# Manual chuck adapter 90°, Macro-MacroJunior, 3R-406.9

For horizontal mounting of MacroJunior holders in the Macro system. Screw locking.

- Adapted for automatic changing
- Rust-resistant
- Fixed index positions 3x120°
- Weight 2.4 kg.

# Manual chuck adapter, Macro-MacroJunior, 3R-446.11

For mounting in the Macro system. Side locking of the MacroJunior holder. Duct for flushing through the electrode.

- Required drawbar 3R-405.11
- Precision-cast Macro reference element
- Adapted for automatic changing
- Fixed index positions 3x120°
- Weight 1.3 kg.



#### Manual chuck adapters, Macro-MacroJunior

For mounting in the Macro system. Axial locking screw with channel for flushing through the electrode.

64.9

#### 3R-466.4033

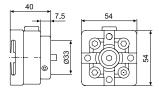
- Precision-cast Macro reference element
- Adapted for automatic changing
- Fixed index positions 3x120°
- Weight 1.1 kg.

#### 3R-466.4033-S

Note: For EDM machining only.

- Adapted for automatic changing
- Fixed index positions 3x120°
- Weight 1 kg.







# Macro – Chuck adapters & Rotating spindles

#### Manual chuck adapters, Macro-MacroJunior

For mounting in the Macro system. Axial locking screw with channel for flushing through the electrode. Note: For EDM machining only.

#### 3R-466.10033

- Fixed index positions 3x120°
- Adapted for automatic changing
- Height 100 mm
- Weight 0.8 kg.



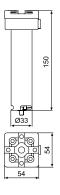
Manual chuck adapter, Macro-GPS 70, C 188 550



#### 3R-466.15033

- Fixed index positions 3x120°
- Adapted for automatic changing
- Height 150 mm
- Weight 1.2 kg.





#### Manual chuck adapter, GPS 70-Macro, C 188 560

.....

Adaption of GPS 70 on Macro.

- Required drawbar 3R-605.2
- Built-up height 60 mm
- Weight 1.9 kg.

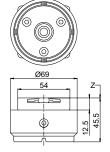
Adaption of Macro on GPS 70.

• Required drawbar N 901 800

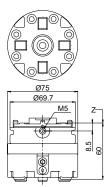
• Built-up height 45.5 mm

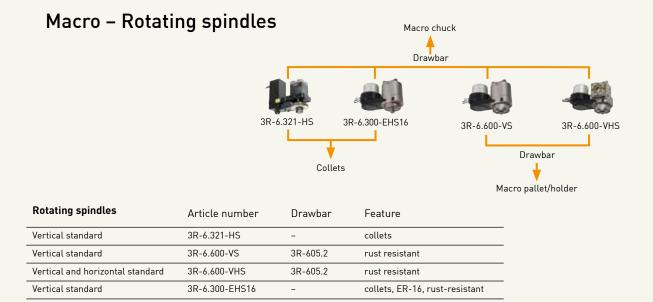
• Tightening torque 2.8 Nm

• Weight 1 kg.










### Macro - Rotating spindles

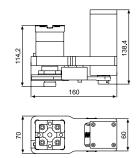


#### Rotating spindle, 3R-6.321-HS

- Electrical spindle for round electrodes.
- Supplied with collet chuck set 3R-ER16E
- Electrode sizes Ø0.5-10 mm
- ٠ Speed range 200-2000 rev/min
- Recommended maximum flushing pressure 40 bar
- Weight 4.9 kg.



\_\_\_\_\_



#### **Rotating spindles**

For mounting in a Macro chuck. Flushing via flushing connection.

- Control unit included
- Required drawbar 3R-605.2, but 3R-605.2RS in wire EDM machines
- Rust-resistant
- Immersible
- Maximum electrode weight 5 kg
- Maximal flushing pressure through the chuck: 40 bar
- Weight 9.5 kg.

#### 3R-6.600-VS

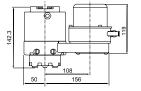
For vertical mounting in EDM machines. • Speed range 60-2000 rev/min.

#### 3R-6.600-VHS

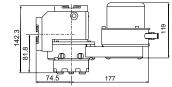
For vertical mounting in die-sinking EDM machines and horizontal mounting in wire EDM machines.

• Speed range 60-1500 rev/min.









#### Rotating spindles, 3R-6.300-EHS16

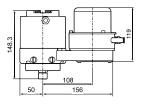
For clamping in a vertical Macro chuck. Flushing via flushing connection.

- Drawbar depends on chosen chuck
- Control unit included
- Rust-resistant
- Immersible
- Speed range 60-2000 rev/min
- Maximum flushing pressure 80 bar
- Weight 10 kg.

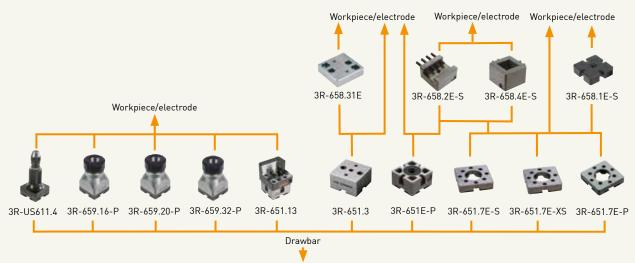
#### **Recommended collet sets**

маке	Collet set	Size (mm)	Nut M19x1
Balzer Regofix Tecnopinz	EHS16 ER16, ER16-UP ETS16	Ø0.09-3 Ø0.5-10 Ø1.25-10	Integral ERM16, ERMC16, ER16 MS ETS16,2





### Macro – Pallets, holders & reference elements



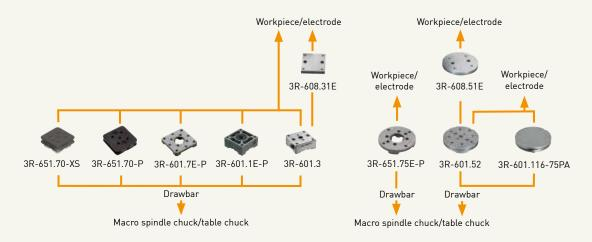
Macro table chuck/spindle chuck

Holders, pallets and ref. element, 54x54 mm	Article number	Feature
Hardened reference element 12.5 mm, HP	3R-651.7E-P	rust-resistant
Hardened reference element 12.5 mm, Std	3R-651.7E-XS	
Hardened reference element 12.5 mm, Std	3R-651.7E-S	surface-treated
Hardened pallet 30 mm, HP	3R-651E-P	rust-resistant
Hardened pallet 30 mm, HP	3R-651.3	52x52 mm / 3Refix Ø10, rust resistant
Unhardened pallet 14.4 mm	3R-658.31E	52x52 mm / 3Refix Ø10
Hardened holder, HP	3R-651.13	<30x30 mm
Unhardened holder	3R-658.4E-S	<30x30 mm
Unhardened holder	3R-658.2E-S	<30 mm
Spacer plate, Std and HP	3R-658.1E-S	
Collet chuck ER16, HP	3R-659.16-P	Ø0,5-10 mm, rust resistant
Collet chuck ER20, HP	3R-659.20-P	Ø1-13 mm, rust resistant
Collet chuck ER32, HP	3R-659.32-P	Ø2-20 mm, rust resistant
Three-jaw chuck	3R-US611.4	





## Macro – Pallets & reference elements



Pallets and ref. elements, 70x70 mm	Article number	Feature
Hardened reference element 12.5 mm, HP	3R-601.7E-P	rust resistant
Hardened pallet 30 mm, HP	3R-601.1E-P	rust resistant
Hardened pallet 30 mm, HP	3R-601.3	rust resistant. 3Refix Ø10
Unhardened pallet 14.2 mm	3R-608.31E	3Refix Ø10
Unhardened pallet, HP	3R-651.70-P	reference element 54x54 mm
Unhardened pallet, Std	3R-651.70-XS	reference element 54x54 mm
Ref.element, Ø75 mm		
Hardened reference element 12.5 mm standard and HP	3R-651.75E-P	rust resistant
Pallets, Ø116 mm	Article number	Feature
Hardened pallet, HP	3R-601.52	3Refix Ø10 mm, rust-resistant
Unhardened pallet, HP	3R-601.116-75PA	With reference element Ø75 mm
Unhardened pallet	3R-608.51E	3Refix Ø10 mm





### Macro – Pallets, reference elements & spacers

#### Reference element 54x54 mm, MacroStd

Hardened reference element for copper electrodes and workpieces. Note: Must be mounted on the copper blank/workpiece before it is locked in a chuck. Note: For graphite electrodes, spacer plate 3R-658.1E-S is required.

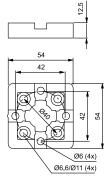
#### 3R-651.7E-S

- Nickel-plated side faces
- Supplied in sets of 8
- Weight per set 1.3 kg

3R-651.7E-XS

- Untreated side faces
  - Supplied in sets of 8
  - Weight per set 1.3 kg.





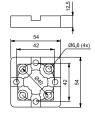
# Reference element 54x54 mm, MacroHP, 3R-651.7E-P

Hardened and precision-cast, with clearance holes for four fixing screws.

Note: Must be mounted on the workpiece/fixture before it is locked in a chuck.

- Parallel-ground top and bottom faces
- Fixed index positions 4x90°
- Rust resistant
- Supplied in sets of 8
- Weight per set 1.3 kg.



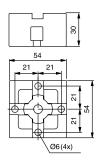


#### Pallet, 54x54 mm, MacroHP, 3R-651E-P

Hardened, with clearance holes for four fixing screws.

- Ready for code carrier
- Fixed index positions 4x90°
- Rust resistant
- Flushing duct
- Supplied in sets of 8
- Weight per set 3.4 kg.



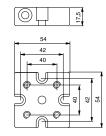


#### Spacer plate, 54x54 mm, 3R-658.1E-S

For graphite electrodes or copper electrodes/workpieces with a rough mounting surface. To be mounted on 3R-651.7E-S, 3R-651.7E-XS or 3R-651.7E-P.

- Ready for code carrier
- Supplied in sets of 8
- Weight per set 2.5 kg.



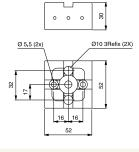


#### Pallet, 52x52 mm, MacroHP, 3R-651.3

Hardened, with 3Refix holes, flushing connection and clearance holes for two fixing screws.

- 3Refix Ø10 mm
- Ready for code carrier
- Parallel-ground top and bottom faces
- Fixed index positions 4x90°
- Rust resistant
- Flushing duct
- Weight 0.5 kg.





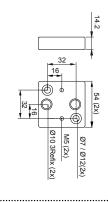
### Macro – Pallets & holders

#### Pallet, 52x52 mm, 3R-658.31E

Unhardened with 3Refix holes and two M5 threads. Designed to be mounted on 3R-651.3.

- 3Refix Ø10 mm
- Building-in height 14.4 mm
- Supplied in sets of 10
- Weight per set 2.2 kg.



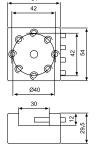


#### Holder, 54x54 mm, 3R-658.2E-S

Unhardened holder for flat electrodes with maximum width 30 mm. To be mounted on 3R-651.7E-S or 3R-651.7E-XS.

- Ready for code carrier
- Flushing duct
- Supplied in sets of 8
- Weight per set 3.5 kg.



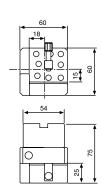


#### Holder, MacroHP, 3R-651.13

Hardened holder for square electrodes max 30 mm.

- Max. workpiece 32x28 mm
- Ready for code carrier
- Parallel-ground top and bottom faces
- Fixed index positions 4x90°
- Flushing connection
- Weight 1.2 kg.





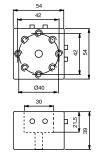


#### Holder, 54x54 mm, 3R-658.4E-S

Unhardened holder for square or round electrodes, max 30 mm. To be mounted on 3R-651.7E-S, 3R-651.7E-XS or 3R-651.7E-P.

- Ready for code carrier
- Flushing duct
- Supplied in sets of 8
- Weight per set 5.5 kg.



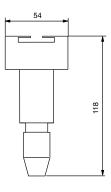


#### Three-jaw chuck, 3R-US611.4

For 0-3 mm electrodes.

• Weight 0.8 kg.





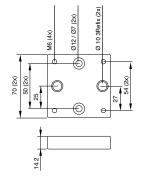
### Macro – Pallets & reference elements

#### Pallet, 70x70 mm, 3R-608.31E

Unhardened with 3Refix holes and four M6 threads. Designed to be mounted on 3R-601.3 or 3R-601.52.

- 3Refix Ø10 mm
- Building-in height 14.2 mm
- Supplied in sets of 10
- Weight per set 4.4 kg.







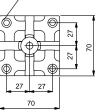
#### Pallet, 70x70 mm, MacroHP, 3R-601.1E-P

Hardened, with clearance holes for four fixing screws.

- Ready for code carrier
- Fixed index positions 4x90°
- Rust resistant
- Flushing duct
- Supplied in sets of 5
- Weight per set 3.2 kg.







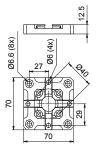
# Reference element, 70x70 mm, MacroHP, 3R-601.7E-P

Hardened and precision-cast, with clearance holes for four fixing screws.

Note: Must be mounted on the workpiece/fixture before it is locked in a chuck.

- Parallel-ground top and bottom faces
- Fixed index positions 4x90°
- Rust resistant
- Supplied in sets of 5
- Weight per set 3 kg.





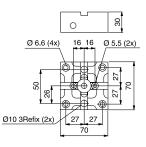


#### Pallet, 70x70 mm, MacroHP, 3R-601.3

Hardened with 3Refix holes, flushing connection and clearance holes for six fixing screws.

- 3Refix Ø10 mm
- Ready for code carrier
- Parallel-ground top and bottom faces
- Fixed index positions 4x90°
- Rust resistant
- Flushing duct
- Weight 1 kg.





### Macro – Pallets, reference elements & accessories

#### PT Pallet, 70x70 mm, 3R-651.70-P

Unhardened palett with reference element 3R-651.7-P.

- Ready for code carrier
- Ready for automation
- Gripp outside the palletSealing ring between pallet
- and chuck
- Weight 1 kg.

# PT Pallet, 70x70 mm, 3R-651.70-XS

Unhardened palett with reference element 3R-651.7-XS.

- X, Y & Z-references hardened
- Ready for code carrier
- Ready for automation
- Gripp outside the pallet
- Sealing ring between pallet and chuck
- Weight 1 kg.

#### Accessories:

PT = Process Tooling

#### PT Sealing ring, High, 3R-612.54-A

Suitable for some Macro chucks with drawbar 3R-605.1\*.

#### PT Sealing ring, Low, 3R-612.54-S

Suitable for some Macro chucks with drawbar 3R-605.2\*.

\*For more info please ask System 3R.



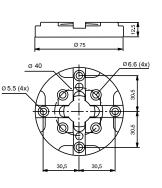
Application example.

#### Reference element, Ø75 mm, 3R-651.75E-P

Hardened and milled with clearance holes for eight fixing screws. Note: Must be mounted on the workpiece/fixture before it is locked in a chuck.

- Fixed index positions 4x90°
- Parallel-ground top and bottom faces
- Rust resistant
- Supplied in sets of 10 pcs.
- Weight per set 2.7 kg.





#### Collet chucks, MacroHP

#### 3R-659.16-P

- For collets ER16
- Electrode size 0.5-10 mm
- Flushing duct
- Building-in height 62 mm
- Weight 0.8 kg.


#### 3R-659.20-P

- For collets ER20
- Electrode size 1-13 mm
- Flushing duct
- Building-in height 69 mm
- Weight 1.2 kg.



- Electrode size 2-20 mm
- Flushing duct
- Building-in height 94 mm
- Weight 1.2 kg.





#### Gate chuck, 3R-US90-601

Fixed index positions at 0, 30, 45, 60 and 90 degrees. Other angles are set with a sine rule.

• Weight 1.1 kg.

A



### Macro – Pallets & user kits

#### Pallet, Ø116 mm, 3R-601.116-75PA

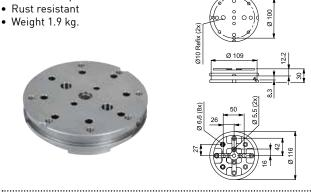
Unhardened palett with reference element 3R-651.75-P.

- X, Y & Z-references hardened
- Ready for code carrier
- Adapted for automatic changing.

#### Pallet, Ø116 mm, MacroHP, 3R-601.52

Hardened, with 3Refix holes and clearance holes for ten fixing screws.

- 3Refix Ø10 mm
- Adapted for automatic changing
- Ready for code carrier
- Parallel-ground top and bottom faces
- Fixed index positions 4x90°
- Rust resistant
- Weight 1.9 kg.







#### Pallet, Ø116 mm, 3R-608.51E

Unhardened with 3Refix holes and four M6 threads. Designed to be mounted on 3R-601.3 or 3R-601.52.

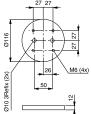
------

- 3Refix Ø10 mm
- Supplied in sets of 10
- Weight per set 10 kg.

#### Sealing ring, High, 3R-612.116-A

Suitable for some Macro chucks with drawbar 3R-605.1\*. Note: Only suitable for Ø116 mm pallets.





#### Sealing ring, Low, 3R-612.116-S

Suitable for some Macro chucks with drawbar 3R-605.2\*. Note: Only suitable for Ø116 mm pallets.



\*For more info please ask System 3R.

#### User kit, 3R-628.31-S

Drawbar, long	x4
Drawbar, short	x2
Manual table chuck	x1
Ref. element, 54x54 mm	x12
Check ruler	x1
Spacer plate 54x54 mm	x2
Holder 54x54 mm	x4
Holder 54x54 mm	x4
	Manual table chuck Ref. element, 54x54 mm Check ruler Spacer plate 54x54 mm Holder 54x54 mm





.....

\*For more info please ask System 3R.

### Macro – User kits & accessories

User kit, 3R-628.41-S



3R-465.1-A	Holder with MacroJunior taper	x4
3R-461.1-GA	Holder with MacroJunior journal	x2
3R-466.4033	Chuck adapter Macro/MacroJunior	x1
3R-466.10033	Chuck adapter Macro/MacroJunior	x1
3R-491	Pallet 25 mm MacroJunior	x10
3R-605.1	Drawbar, long	x4
3R-605.2	Drawbar, short	x2
3R-610.21-S	Manual table chuck	x1
3R-651.7-S	Reference element, 54x54 mm	x8
3R-656.1	Check ruler	x1
3R-658.1-S	Spacer plate 54x54 mm	x2
3R-658.4-S	Holder 54x54 mm	x2
3R-658.2-S	Holder 54x54 mm	x2
	Screw MTF4x12	x90
	Screw wrench	x1

#### Drawbars

#### 3R-605.1E

- Ø20x57.1 mm with flushing holes Ø7 mm
- Supplied in sets of 10 pcs.

#### 3R-605.1EE

• Supplied in sets of 40 pcs.

#### 3R-605.2RS

- Ø20x36.9 mm with flushing holes Ø7 mm
- Rust resistant
- Supplied 1 pc.

#### 3R-605.14E

- Ø20x57 mm with flushing holes Ø7 mm
- Intended for MacroCombi automatic
- electrode changersSupplied in sets of 10 pcs.



## Drawbars

#### 3R-605.2E

- Ø20x36.9 mm with Ø7 mm flushing hole
- Supplied in sets of 5 pcs.

#### 3R-605.2EE

• Supplied in sets of 20 pcs.

#### 3R-605.10

- Ø20x13 mm
- Rust resistant
- Supplied 1 pc.

#### 3R-605.10E

• Supplied in sets of 10 pcs.

#### 3R-605.10EE

• Supplied in sets of 20 pcs.





#### 3R-605.4E

For round pallets adapted for automatic changing

- Ø20x57.1 without flushing hole
- Supplied in sets of 10 pcs.

#### 3R-605.4EE

• Supplied in sets of 40 pcs.



A STAND

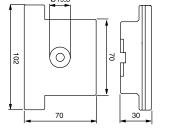
#### Control ruler, 3R-606.1

- For setting angular positions and for centring Macro chucks.
- Ground hole for centring.
- Measuring length 100 mm
- Weight 1.4 kg.

#### Control ruler, 3R-656.1

For setting angular positions. Ground outside diameter for centring.

- Measuring length 50 mm
- Weight 0.8 kg.





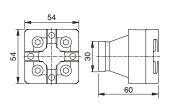


#### Control rod, 3R-606

Check mandrel with ground C-reference for setting Macro chucks.

.....

- Measuring length 110 mm
- Weight 2.3 kg.



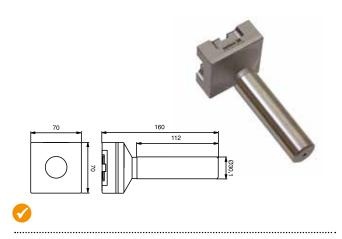


.....

#### Control rod, 3R-656

Check mandrel with ground C-reference for setting Macro chucks.

- Measuring length 38 mm
- Weight 1 kg.



#### Measuring probes

Measuring probes with Renishaw measuring head for machines with measurement cycle function.

- Max ball deflection:
  - X-Axis ±10°
  - Y-Axis ±10°
- Z-Axis ±3 mm.

#### 3R-656.31-3P

- Building-in height 112 mm
- Measuring ball Ø3 mm
- Weight 0.6 kg.

#### 3R-656.31-5P

- Building-in height 112 mm
- Measuring ball Ø5 mm
- Weight 0.6 kg.



#### Measuring probe, 3R-656.21-SP03

46 76

Measuring probe with measuring head for machines with measurement cycle function.

- Building-in height 130 mm
- Measuring ball Ø3 mm
- Stiff probe

A

• Weight 0.8 kg.





#### Microscope, 3R-4.650

With transformer (110/220V) for integral lighting.

- Magnification x25
- Centering location
  Field of view Ø6 mm
- Weight 0.8 kg.

#### Indicating spindle, 3R-656.2-P

- For measuring centre holes.
- Dial indicator required
- Weight 0.6 kg.

Centring ring, 3R-612.6 For centring 3R-600.20.





#### Splash guard, 90027

.....

0

Splash guard for Macro chucks with long drawbar. Can also be used as a cover for unused chucks. Note: Does not work with sealing ring 3R-612.116.

#### Splash guard, 90027.01

Fits MacroStandard chucks with drawbar 3R-605.2.





#### Clamping force meter kit, 3R-SSP115-BASE

For both pneumatic and manual chucks. This stand alone unit in combination with individual drawbars or drawbar kits, able to cover MacroJunior, Macro, MacroMagnum and Dynafix.

Note: Require drawbars with bayonet interface similar to 3R-605.1.

.....

- Add-on kit for use in Macro/MacroMagnum, 3R-SSP115-MACRO
- Operating temp. +10 to +40° C
- Gauge size Ø90x47 mm
- Working range 1-22 kN
- Deviation ± 0.1 kN.
- Weight:
- Display 0.34 kg. Gauge 1.3 kg.



### Air unit, 3R-611.2

Foot operation of pneumatic chucks.

Air unit, 3R-611.4 Unit for operation of pneumatic chucks. Two functions, opened/closed.

#### Add-on kit, 3R-SSP115-Macro

Add-on kit for 3R-SSP115-BASE



.....

#### Locking ring key, 3R-605-GE

To lift the locking ring of the drawbars.

Supplied in sets of 2.

#### Code carriers, 3R-863.01-10

With pre-programmed unique identity, designed for pallet use.

• Supplied in sets of 10.



. . . . . . . . . . . . . . . . .

Sealing ring, High, 3R-612.70-A

For reference element 70x70 mm. Suitable for some Macro chucks\*.

### Sealing ring, Low, 3R-612.70-S

For reference element 70x70 mm. Suitable for some Macro chucks\*. **Sealing ring, Low, 3R-612.75-S** For reference element Ø75 mm. Suitable for some Macro chucks\*.







\*For more info please ask System 3R.

#### Adapter plate, 3R-A11489

For mounting of 3R-400.34, 3R-460.34 and 3R-600.24-S.

- Supplied with insulation plate and fixing screws
- Flushing connection.

#### Adapter plate, 3R-A3620

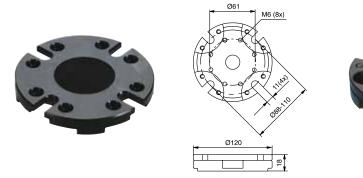
Adapter plate with eight adjusting screws for mounting spindle chucks.

Ø84

Ø110

Ø6.5 (4x)

- Supplied with fixing screws
- M10 for 90 mm pitch circle
- M6 for 96 mm pitch circle
- M8 for 100 mm pitch circle.



#### Lathe taper, 3R-TXXXX


Taper attachment for mounting chucks in taper spindles. Note: Manufactured on request. State machine type, taper (1), drawbar thread (2) and which 3R chuck is to be mounted. Use the order form at the end of the catalogue.

.....



#### Angle shelf, 3R-A21944

For vertical or horizontal mounting of 3R-400.34, 3R-460.34 and 3R-600.24-S on the machine table. Intended for milling. Note: Chuck to be ordered separately.



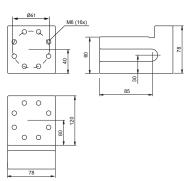
#### Adapter plate, 3R-A19724

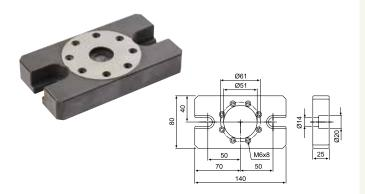
For mounting of 3R-400.34, 3R-460.34 and 3R-600.24-S on machine table.

Note: Chuck to be ordered separately

• Supplied with fixing screws for chuck and table.







#### Electrode cassette, 3R-650/8x5

For eight electrodes 52x52 and 54x54 mm.

• Supplied in sets of 5.

#### 3Refix mandrel, 3R-901-10E-TX

- 3Refix Ø10 mm
- Recommended tightening torque 4 Nm
- Supplied in sets of 10
- Weight per set 0.2 kg.

Note: When positioning with 3Refix mandrels –always tighten the expanding mandrel in the  $R^{\rm 0}$  hole first.





#### Adapter plate, 3R-A26488

For mounting 3R-600.28-S.

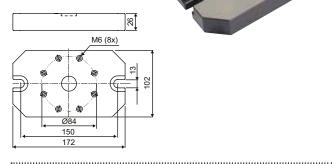


#### Converter kit, 90842.01

To convert 3R-600.24-S to enable long drawbar 3R-605.1.



.....



#### Torque wrenches, 3R-614-04

Mainly for MacroCombi and Ø10 3Refix mandrels. • 4 Nm.

#### 3R-614-06

For Macro chucks

• 6 Nm.







# MacroNano

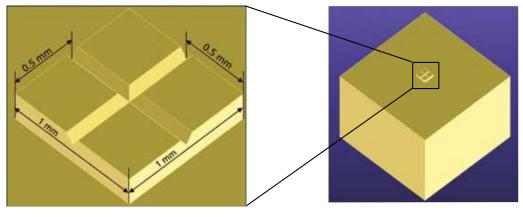
- ... Extremely high accuracy.
- ... High-precision machines are linked together in the production chain, without detracting from the extreme accuracy.
- ... Feedback to the machine for supplementary machining after inspection is possible. This feedback is only meaningful if the pallet system is at least as accurate as the measuring machine.



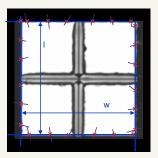
### MacroNano

#### Application example: Microstructuring with Diamond Machining

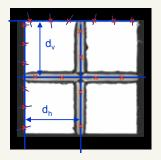
Micro features produced with nano precision



This micro structure is produced by Diamond Flycutting operations on two different machines, each equipped with a MacroNano chuck. The square in the middle of the workpiece (right picture) is produced by plane milling on 1st machine, making use of indexing feature of the MacroNano system. The pallet carrying the workpiece is then transferred to the chuck on 2nd machine to produce the micro-grooves, once again using the indexing feature. The zero reference was determined only once on the 1st machine and then carried through the whole process chain using both the indexing precision and the system precision of the MacroNano system; overall structure deviation is less than 0.5 micron.



Measurement of the cube dimensions



Measurement of groove positions

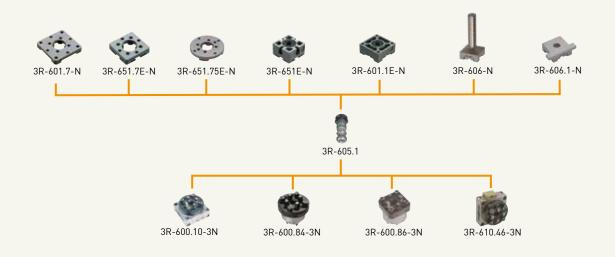
Width (mm)		Length (mm)		Vertical dist. (mm)		Horizontal dist. (mm)	
W <sub>1</sub>	0.9996	l <sub>1</sub>	0.9999	d <sub>v1</sub>	0.4988	d <sub>h1</sub>	0.5013
$W_2$	0.9996	l <sub>2</sub>	0.9999	d <sub>v2</sub>	0.4993	$d_{h2}$	0.4995
$W_3$	0.9996	$l_3$	0.9999	d <sub>v3</sub>	0.4996	d <sub>h3</sub>	0.5001
$W_4$	0.9997	l <sub>4</sub>	0.9999	$d_{v4}$	0.4991	$d_{_{h4}}$	0.4995
$W_{5}$	0.9996	$l_5$	0.9998	$d_{v5}$	0.5010	d <sub>h5</sub>	0.5001
$W_{_6}$	0.9996	l <sub>6</sub>	0.9998	d <sub>v6</sub>	0.5007	d <sub>h6</sub>	0.5002
$W_7$	0.9997	$l_7$	0.9999	$d_{v7}$	0.4996	d <sub>h7</sub>	0.5012
$W_8$	0.9996	l <sub>8</sub>	0.9999	d <sub>v8</sub>	0.4992	d <sub>h8</sub>	0.5009
W <sub>9</sub>	0.9997	l,	0.9999	d <sub>v9</sub>	0.4996	d <sub>h9</sub>	0.5009
W <sub>10</sub>	0.9996	l <sub>10</sub>	0.9998	d <sub>v10</sub>	0.4998	<b>d</b> <sub>h10</sub>	0.5008
w	0.9996	ι	0.9999	d <sub>v</sub>	0.4997	d <sub>h</sub>	0.5004

Mean values

Overall structure deviation < 0.5  $\mu m$ 



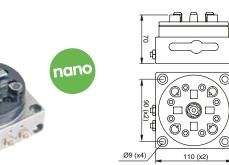
### MacroNano – Chucks, pallets & accessories



#### Pneumatic chuck, MacroNano, 3R-600.10-3N

Chuck for mounting on the machine table.

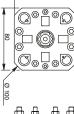
- Fixed index positions 4x90°
- Required air pressure, pneumatic chuck 6±1 bar
- References of cemented carbide
- Required drawbar 3R-605.1
- Air-blast cleaning of Z-references
- Turbo locking
- Weight 4.4 kg.



#### Pneumatic chuck, MacroNano, 3R-600.86-3N

- Chuck for builing-in, for example in a fixture.
- Fixed index positions 4x90°
- Required air pressure, pneumatic chuck 6±1 bar
- References of cemented carbide
- Required drawbar 3R-605.1
- Air-blast cleaning of Z-references
- Turbo locking
- Weight 1.8 kg.







#### Pneumatic chuck, MacroNano, 3R-600.84-3N

Chuck for building-in, for example in a fixture, dividing head or B-axis.

- Fixed index positions 4x90°
- Required air pressure, pneumatic chuck 6±1 bar
- References of cemented carbide
- Required drawbar 3R-605.1
- Air-blast cleaning of Z-references
- Turbo locking
- Weight 2,4 kg.

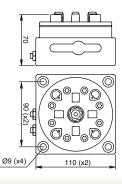


#### Pneumatic chuck, MacroNano, 3R-610.46-3N

Chuck for mounting on the machine table with integral air unit. For horizontal and vertical use.

- Fixed index positions 4x90°
- Required air pressure, pneumatic chuck 6±1 bar
- References of cemented carbide
- Required drawbar 3R-605.1
- Air-blast cleaning of Z-references
- Turbo locking
- Weight 4.4 kg.





### MacroNano – Pallets & accessories

#### Reference element 54x54 mm, MacroNano, 3R-651.7E-N

Hardened and precision-cast, with clearance holes for four fixing screws.

Note: Must be mounted on the workpiece/fixture before it is locked in a chuck.

- Fixed index positions 4x90°
- Parallel-ground top and bottom face
- Rust resistant
- Supplied in sets of 8 pcs.
- Weight per set 1.2 kg.




.....

#### Pallet 70x70 mm, MacroNano, 3R-601.1E-N

Hardened with clearance holes for four fixing screws.

- Fixed index positions 4x90°
- Ready for code carrier
- Rust resistant
- Supplied in sets of 5 pcs.
- Weight per set 3.6 kg.



#### Reference element 70x70 mm, MacroNano, 3R-601.7-N

Hardened and precision-cast, with clearance holes for four fixing screws.

Note: Must be mounted on the workpiece/fixture before it is locked in a chuck.

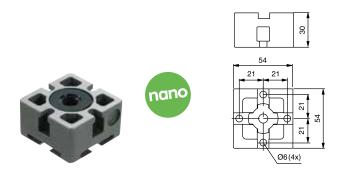
- Parallel-ground top and bottom faces
- Fixed index positions 4x90°
- Rust resistant
- Supplied in sets of 5
- Weight per set 3 kg.



#### Pallet 54x54 mm, MacroNano, 3R-651E-N

Hardened with clearance holes for four fixing screws.

- Fixed index positions 4x90°
- Ready for code carrier
- Rust resistant
- Supplied in sets of 8 pcs.
- Weight per set 3.4 kg.

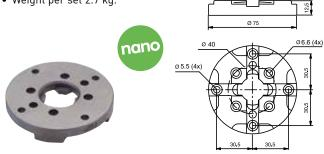


#### Reference element Ø 75 mm, MacroNano, 3R-651.75E-N

Hardened and milled with clearance holes for eight fixing screws. Note: Must be mounted on the workpiece/fixture before it is locked in a chuck.

.....

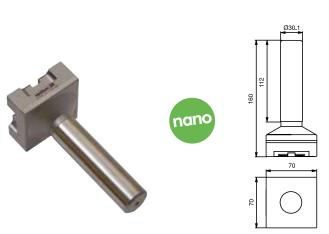
- Fixed index positions 4x90°
- Parallel-ground top and bottom faces
- Rust resistant
- Supplied in sets of 10 pcs.
- Weight per set 2.7 kg.



#### Check mandrel, MacroNano, 3R-606-N

Check mandrel with ground C-reference for setting Macro chucks.

- Measuring length 110 mm.
- Weight 2.3 kg.



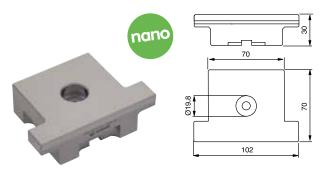
#### Check ruler, MacroNano, 3R-606.1-N

For setting angular positions and for centring Macro chucks.

- Measuring length 100 mm.
- Weight 1.4 kg.

#### Drawbar, 3R-605.1E

- Ø20x57.1 mm with flushing holes Ø7 mm.
- Supplied in sets of 10 pcs.



.....


#### **Air unit, 3R-611.2** Foot operation of pneumatic chucks.



#### Air unit, 3R-611.4

Unit for operation of pneumatic chucks. Two functions, opened/ closed.

......





#### Locking ring key, 3R-605-GE

To lift the locking ring of the drawbars.

• Supplied in sets of 2.

Code carriers, 3R-863.01-10

With pre-programmed unique identity, designed for use on pallets.

• Supplied in sets of 10.





# MacroMagnum

- ... allows mounting of both MacroMagnum and Macro palletts
- ... reduces setting-up times
- ... ensures precision and quality
- ... can handle high machining forces
- ... is suitable for automatic changing with System 3R's automation program.

Workpiece/ electrode

Pallet/

reference

element

Table chuck

Drawbar

6

MacroMagnum is larger variant of the patented Macro system. The high clamping force and the position of the reference surfaces far away from the chuck centre mean that MacroMagnum can provide "Macro class" stability and accuracy, even in applications with high machining forces. The double references of the chucks mean that in addition to the MacroMagnum pallets, the extensive range of Macro pallets can also be fixed to MacroMagnum.

# The difference between a pallet and a reference element

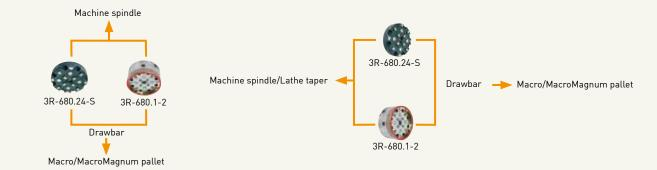
Usually the electrode blank is mounted directly on the pallet, which then carries the blank throughout the manufacturing process – from machine to machine, without subsequent alignment.

The reference elements are primarily intended to be mounted on the fixtures or vices in which the workpiece will be clamped. The reference elements are significantly thinner in order to limit the total construction height.

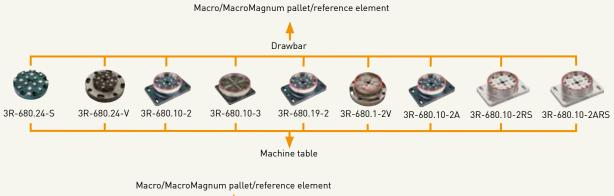
- + Repetition accuracy within 0.002 mm
- + Locking force 16 000 N
- + Fixed index positions 4x90°
- + Required air pressure, pneumatic chuck 6±1 bar
- + Recommended tightening torque manual chuck – Macro-pallet 4 Nm
- + Recommended tightening torque manual chuck – MacroMagnum-pallet 10 Nm.







Spindle chucks	Article number	Drawbar	Feature	
Manual	3R-680.24-S	3R-605.2	low profile	
Pneumatic	3R-680.1-2	3R-605.1 / 3R-605.4		
Lathe chucks	Article number	Drawbar	Feature	
Lathe chucks	Article number 3R-680.24-S	Drawbar 3R-605.2	Feature low profile, fits 90809.01-10	



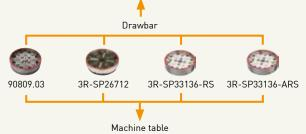


Table chucks	Article number	Drawbar	Feature
Manual	3R-680.24-S	3R-605.2	low profile
Manual	3R-680.24-V	3R-605.2	vibration-damped
Pneumatic	3R-680.10-2	3R-605.1 / 3R-605.4	
Pneumatic	3R-680.10-3	3R-605.2	low profile
Pneumatic	3R-680.19-2	3R-605.1 / 3R-605.4	3Refix Ø20 mm
Pneumatic	3R-680.1-2V	3R-605.1 / 3R-605.4	vibration-damped
Pneumatic	3R-680.10-2A	3R-605.1 / 3R-605.4	for chuck adapter
Pneumatic	3R-680.10-2RS	3R-605.1RS	rust resistant
Pneumatic	3R-680.10-2ARS	3R-605.1RS	rust resistant, for chuck adapter
Built-in chucks	Article number	Drawbar	Feature
Pneumatic	90809.03	3R-605.1 / 3R-605.4	
Pneumatic	3R-SP26712	3R-605.2	low profile
Pneumatic	3R-SP33136-RS	3R-605.1RS	rust resistant
Pneumatic	3R-SP33136-ARS	3R-605.1RS	rust resistant, for chuck adapter

### MacroMagnum – Chucks

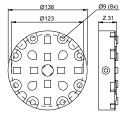
#### Manual chuck, 3R-680.24-S

Low profile pneumatic chuck for permanent mounting on the machine spindle or table.

Note: Master pallet 3R-606.1 or 3R-686.1-HD is required at installation.

- Required drawbar 3R-605.2.
- Recommended tightening torque: Macro pallet 4 Nm MacroMagnum pallet 10 Nm
- Fixed index positions 4x90°
- Weight 5 kg.

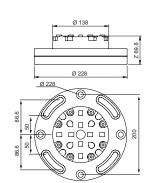




#### Manual chuck, VDP, 3R-680.24-V

Manual vibration-damped table chuck.

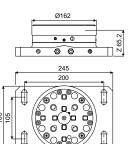
- Required drawbar 3R-605.2
- Recommended tightening torque: Macro pallet 4 Nm
- MacroMagnum pallet 10 Nm
  Fixed index positions 4x90°
- Weight 10 kg.



### Pneumatic chuck, 3R-680.10-2RS

#### Rust resistant pneumatic table chuck.


- Required drawbar 3R-605.1RS
- Rust resistant
- Required air pressure 6 ±1 bar
- Fixed index positions 4x90°
- Flushing duct
- Air-blast cleaning of the Z-references
- Sealing ring
- Turbo locking
- Weight 11 kg.



#### Pneumatic chuck, 3R-680.1-2

Pneumatic chuck for machine spindles and lathes. Opened/locked by an air gun against a valve on the side, or alternatively on the back, of the chuck.

- Required drawbar 3R-605.1 or 3R-605.4
- Required air pressure 6 ±1 bar.
- Fixed index positions 4x90°
- Sealing ring
- Turbo locking of MacroMagnum pallets
- Weight 9 kg.



#### Pneumatic chuck, 3R-680.10-2

Pneumatic table chuck.

- Required drawbar 3R-605.1 or 3R-605.4
- Required air pressure 6±1 bar
- Fixed index positions 4x90°
- Air-blast cleaning of the Z-references
- Sealing ring
- Turbo locking of MacroMagnum pallets
- Weight 12 kg.

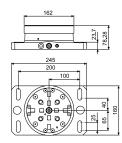


#### Pneumatic chuck, 3R-680.19-2

Pneumatic table chuck with 3Refix-holes.

- 3Refix Ø20 mm
- Required drawbar 3R-605.1 or 3R-605.4
- Required air pressure 6±1 bar
- Fixed index positions 4x90°
- Air-blast cleaning of the Z-references
- Sealing ring
- Turbo locking of MacroMagnum pallets
- Weight 12 kg.



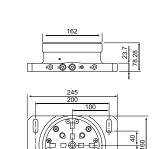




### MacroMagnum – Chucks

#### Pneumatic chuck, 3R-680.10-2A

- Pneumatic table chuck for chuck adapter.
- Required drawbar 3R-605.1 or 3R-605.4
- Required air pressure 6±1 bar ٠
- Fixed index positions 4x90°
- Air-blast cleaning of Z-references on chuck and • chuck adapter
- Sealing ring
- Turbo locking •
- Weight 12 kg.

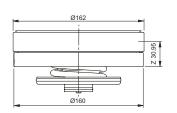


#### Pneumatic chuck, 90809.03

Pneumatic chuck with coarse guiding of the pallet. Intended for permanent building-in.

- Required drawbar 3R-605.1 or 3R-605.4
- Required air pressure 6 ±1 bar
- Fixed index positions 4x90°
- Flushing duct
- Air-blast cleaning of the Z-references
- Sealing ring •
- Turbo locking
- Weight 5 kg.



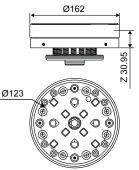


#### Pneumatic chuck, 3R-SP33136-ARS

Rust resistant pneumatic table chuck for chuck adapter.

- Required drawbar 3R-605.1RS
- Rust resistant
- Required air pressure 6 ±1 bar
- Fixed index positions 4x90°
- Flushing duct
- Air-blast cleaning of the Z-references
- Sealing ring
- Turbo locking
- Weight 11 kg.






#### Pneumatic chuck, 3R-680.10-2ARS

Rust resistant pneumatic table chuck for chuck adapter.

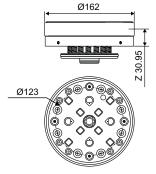
- Required drawbar 3R-605.1RS
- Rust resistant ٠
- Required air pressure 6 ±1 bar
- Fixed index positions 4x90° •
- Flushing duct
- Air-blast cleaning of the Z-references
- Sealing ring
- Turbo locking
- Weight 11 kg.



#### Pneumatic chuck, 3R-SP33136-RS

Rust resistant pneumatic table chuck.

- Required drawbar 3R-605.1RS
- Rust resistant
- Required air pressure 6 ±1 bar
- Fixed index positions 4x90°
- Flushing duct
- Air-blast cleaning of the Z-references
- Sealing ring •
- Turbo locking
- Weight 11 kg.

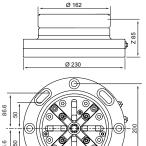


#### Pneumatic chuck, VDP, 3R-680.1-2V

Pneumatic vibration-damped chuck.

- Required drawbar 3R-605.1 or 3R-605.4
- Required air pressure 6 ±1 bar
- Fixed index positions 4x90°
- Air-blast cleaning of the Z-references
- Turbo locking
- Weight 13 kg.





## MacroMagnum – Chucks

#### Pneumatic chuck, 3R-680.10-3


For permanent mounting on the machine table.

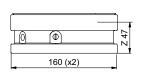
- Supplied with drawbar 3R-605.2
- Required air pressure 6 ±1 bar
- Fixed index positions 4x90°
- Air-blast cleaning of the Z-references
- Sealing ring
- Turbo locking
- Weight 7.5 kg.

#### Pneumatic chuck, 3R-SP26712

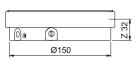
For permanent mounting on the machine table.

- Supplied with drawbar 3R-605.2
- Required air pressure 6 ±1 bar
- Fixed index positions 4x90°
- Flushing duct
- Air-blast cleaning of the Z-references
- Sealing ring
- Turbo locking
- Weight 5 kg.

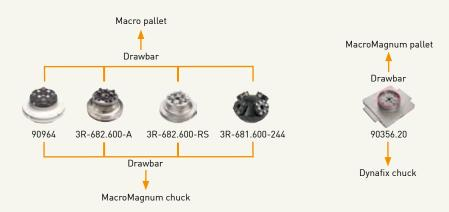








### MacroMagnum – Chuck adapters

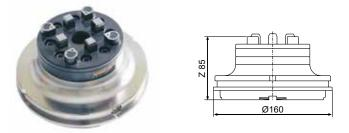


Chuck adapters	Article number	Drawbar	Feature
Manual	90964	3R-605.1/3R-605.4 + 3R-605.2	MacroMagnum ► Macro
Pneumatic	3R-682.600-A	3R-605.1/3R-605.4 + 3R-605.2	MacroMagnum ► Macro
Pneumatic	3R-682.600-RS	3R-605.1RS	MacroMagnum ► Macro, Rust resistant
Manual	3R-681.600-244	3R-605.2 (x4)	MacroMagnum ► Macro
Pneumatic	90356.20	3R-605.2 / 3R-605.4	Dynafix ► MacroMagnum

# Pneumatic chuck adapter, MacroMagnum-Macro, 3R-682.600-A

Chuck adapter with built-in pneumatic Macro chuck for mounting in 3R-680.10-2A.

- Requires drawbar 3R-605.1RS
- Carbide X & Y-References
- Clamping force 6000 N
- Turbo locking
- Max load 50 kg to acquire accuracy 0.002 mm
- Weight 4.5 kg



#### Manual chuck adapter, MacroMagnum-Macro, 90964

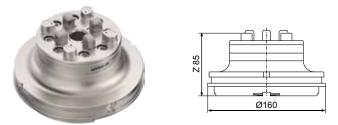
From MacroMagnum into Macro system. Chuck adapter with built-in Macro chuck.

- Requires drawbar 3R-605.2 or similar.
- Solid X & Y-References
- Clamping force 6000 N
- Max load 50 kg to acquire accuracy 0.002 mm
- Weight 4.3 kg

# Pneumatic chuck adapter, MacroMagnum-Macro, 3R-682.600-RS

Chuck adapter with built-in Pneumatic Macro chuck.

- Requires drawbar 3R-605.1RS
- Carbide X & Y-References
- Rust resistant
- Clamping force 6000 N
- Turbo locking
- Max load 50 kg to acquire accuracy 0.002 mm
- Weight 4.8 kg



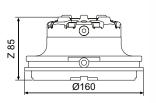
.....

# Manual Multi Station, MacroMagnum-Macro, 3R-681.600-244

Multi holder with 4 Macro chucks (prepared for total 5 chucks). Angeled positions clears the paths for machine tools.


- Requires drawbar 3R-605.2 (x4)
- Optimal for 5-axis machines.
- 4 x Macro chucks 3R-600.24-S, included.
- Mounted onto a MacroMagnum pallet.
- Weight 10 kg.

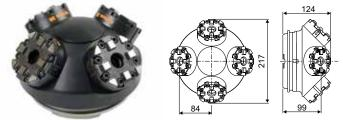




# Pneumatic chuck adapter, Dynafix-MacroMagnum, 90356.20

Chuck adapter with built-in pneumatic MacroMagnum chuck for mounting in 90356.10 or similar. See Dynafix for further information.







### MacroMagnum – Pallets



NOTE: All Macro pallets can be used in the MacroMagnum chucks

Article number	Feature
3R-681.71	rust-resistant
Article number	Feature
3R-681.51-SA	
3R-681.156-A	reference element Ø142 mm
3R-681.51	3Refix Ø10 mm
	3R-681.71 Article number 3R-681.51-SA 3R-681.156-A

#### Reference element Ø142 mm, 3R-681.71

Hardened reference element with clearance holes for fixing screws.

Note: Must be mounted on the workpiece/fixture before it is locked in a chuck.

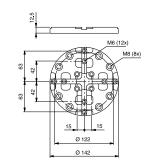
- Rust-resistant
- Weight 1 kg.

#### Pallet Ø156 mm, 3R-681.51-SA

Unhardened pallet with hardened references and hole markings for eight clearance holes.

- Adapted for automatic changing
- Ready for code carrier
- Weight 4.5 kg.





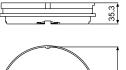
### Ø

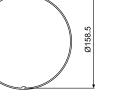
#### Pallet Ø156 mm, 3R-681.156-A

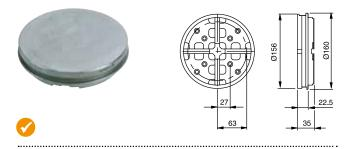
Unhardened pallet with hardened reference element type 3R-681.71.

- Adapted for automatic changing
- Ready for code carrier
- Weight 4.5 kg.





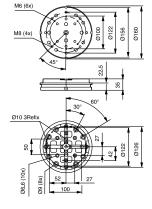




#### Pallet Ø156 mm, 3R-681.51

Hardened pallet with threads and clearance holes for eight and ten fixing screws.

- 3Refix Ø10 mm
- Adapted for automatic changing
- Ready for code carrier
- Rust-resistant
- Flushing connection
- Weight 5 kg.



### MacroMagnum – accessories

#### Drawbars

#### 3R-605.1E

- Ø20x57.1 mm with flushing holes Ø7 mm
- Supplied in sets of 10 pcs.

#### 3R-605.1EE

• Supplied in sets of 40 pcs.



#### 3R-605.2E

- Ø20x36.9 mm with Ø7 mm flushing hole
- Supplied in sets of 5 pcs.

#### 3R-605.2EE

• Supplied in sets of 20 pcs.





For round pallets adapted for automatic changing.

- Ø20x57.1 without flushing hole
- Supplied in sets of 10 pcs.

#### 3R-605.4EE

• Supplied in sets of 40 pcs.







## MacroMagnum – Accessories

#### Check ruler, 3R-686.1-HD

Check ruler for setting flatness and angular positions. Ground hole for centring.

- Adapted for automatic changing
- Ready for code carrier
- Measuring length 130 mm
- Weight 6 kg.



#### Chip guard, 90443

For Macro pallets 52x52, 54x54 and 70x70 in MacroMagnum chucks. For sealing we recommend 3R-RU52L or 3R-RU70 respectively in combination with the debris guard.

.....

#### Splash guard, 90027.03

Intended for MacroMagnum chucks. Can also be used as a cover for unused chucks.



.....

#### Connection for air gun, 90815

For manual operation of pneumatic chucks with air gun.

• Supplied in sets of 2 pcs.






#### Code carriers, 3R-863.01-10

With pre-programmed unique identity, designed for pallet use.

• Supplied in sets of 10 pcs.







### MacroMagnum – Accessories

#### 3Refix mandrel, 3R-901-10E-TX

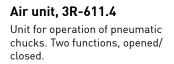
- 3Refix Ø10 mm
- Recommended tightening torque 4 Nm
- Supplied in sets of 10 pcs.
- Weight per set 0.2 kg

Note: When positioning with 3Refix mandrels – always tighten the expanding mandrel in the  $R^0$  hole first.





Air unit, 3R-611.2 Foot operation of pneumatic chucks.



Torque wrench, 3R-614-04

For  $\emptyset10~mm$  3Refix mandrels and manual MacroMagnum chucks.

• 4 Nm



**Air unit, 3R-611.46** Unit for hand operation of pneumatic chucks. Three functions – open/neutral/closed.







### Clamping force meter kit, 3R-SSP115-BASE

For both pneumatic and manual chucks. This stand alone unit in combination with individual drawbars or drawbar kits, able to cover MacroJunior, Macro, MacroMagnum and Dynafix.

Note: Require drawbars with bayonet interface similar to 3R-605.1.

- Add-on kit for use in Macro/MacroMagnum, 3R-SSP115-Macro
- Operating temp. +10 to +40° C
- Gauge size Ø90x47 mm
- Working range 1-22 kN
- Deviation ± 0.1 kN.
  Weight: Display 0.34 kg. Gauge 1.3 kg.





Add-on kit, 3R-SSP115-Macro

Add-on kit for 3R-SSP115-BASE

- ... reduces setting-up times
- ... ensures precision and quality
- ... has automatic air-blast cleaning of the references
- ... is sealed against dirt and swarf withstands severe work environments
- ... has enhanced clamping force turbo locking
- ... is suitable for automatic changing with System 3R's automation program.

Measures to reduce the downtime of your machines are significantly more worth while than chasing seconds in the actual machining process. What matters is to keep the machines running. And that's when you need an interface that gives fast setting-up.

The Matrix system is just that kind of interface. Setting-up in parallel away from the machine while it is working and then setting up in a matter of seconds in the stationary machine. Important for long runs, but crucial for the profitability of short runs or onepiece production.

The design has been optimised for metal-cutting machining and is ideal for work involving high machining forces. The generous diameter of the drawbar means short distances between the references and the applied locking force, giving maximum stability and accuracy. The inherent properties of the Matrix system truly come into their own in tough machining applications.

As well as extreme accuracy, Matrix features low construction height, ultra-precise indexing, a drawbar with through hole. The through hole allows high/long workpieces to be sunk into the chuck for stable/rigid fixation.





**Big through hole** Allows high/long workpieces to be sunk into the chuck



Spherical rolls.

Low built-in height



Pre-alignment studs.

Prepared for automatic chuck adapter.

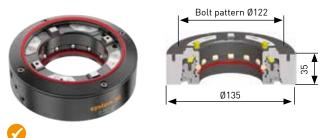


Inlets on side & underneath.

#### Pneumatic chuck, Matrix 110, 3R-690.1-110

Chuck for permanent mounting on the machine table or into a PM press.

- Fixed index positions 4x90°
- Hardened references
- Clamping force 9 000 N
- Permissible torque 100 Nm
- Required drawbar 3R-695.2-110
- Required air pressure, 6±1 bar
- Weight 2.5 kg.



.....

#### Pallet, Matrix 110, 3R-691.1-110

- Fixed index positions 4x90°
- Permissible press load 25 ton
- Permissible torque 100 Nm
- Required drawbar 3R-695.2-110 or similar
- Adapted for automatic changing
- Weight 0.5 kg.

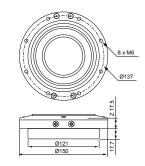
Note: Not self carrying, requires extra support.

# Pneumatic built-in chuck, Matrix 110, 3R-SP28395

Chuck for permanent mounting in the machine table or into a PM press.

- Fixed index positions 4x90°
- Solid XY-References
- Hardened references
- Clamping force 9 000 N
- Permissible torque 100 Nm
- Required drawbar 3R-695.2-110
- Required air pressure, 6±1 bar
- Weight 2.7 kg.






#### Drawbar, Matrix 110, 3R-695.2-110

• Weight 0.3 kg.

Note: In automation the gripper has to grip on the pallet and not on the drawbar.

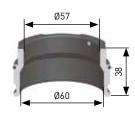




#### Collet chuck ER20, Matrix 110, 3R-699.20-110D

- The pallet can be flipped over to gain access from rear side.
- Range for collets Ø1-13 mm
- Recommended drawbar 3R-695.2-110
- Adapted for automatic changing
- Weight 1.3 kg.





.....

.....

#### Adapter, Matrix 110-Ø20, 3R-SP31380-RS

Intended to fit cut tools with Ø20 mm. Also adapted to fit System 3R Mini electrode holders with Ø20 mm.

- Rust resistant
- Weight 2.9 kg.





#### Check ruler, Matrix 110, 3R-696.1-110

For setting flatness and angular positions.

- Ground hole for centering.Ready for code carrier

- Measuring length 80 mm.
  Adapted for automatic changing
  Weight 1.6 kg.







Three-jaw chuck mounted on a pallet.








#### Pneumatic chuck, Matrix 142, 3R-690.1-142

Chuck for permanent mounting on the machine table or into a PM press.

- Fixed index positions 4x90°
- Hardened references
- Clamping force 15 000 N
- Permissible torque 300 Nm
- Required drawbar 3R-695.2-142
- Required air pressure, 6±1 bar
- Weight 7 kg.



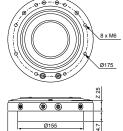
.....

#### Pneumatic built-in chuck, Matrix 142, 3R-SP28219-RS

Rust resistant chuck for permanent mounting in the machine table.

- Fixed index positions 4x90°
- Rust resistant
- Solid XY-References
- Hardened references
- Clamping force 15 000 N
- Permissible torque 300 Nm
- Required drawbar 3R-695.2-142RS
- Required air pressure, 6±1 bar
- Weight 7 kg.





#### Drawbar, Matrix 142, 3R-695.2-142

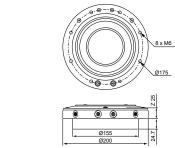
• Weight 0.5 kg.

Note: In automation the gripper has to grip on the pallet and not on the drawbar.

#### Pneumatic built-in chuck, Matrix 142, 3R-SP28219

Chuck for permanent mounting in the machine table or into a PM press.

- Fixed index positions 4x90°
- Solid XY-References
- Hardened references
- Clamping force 15 000 N
- Permissible torque 300 Nm
- Required drawbar 3R-695.2-142
- Required air pressure, 6±1 bar
- Weight 7 kg.




#### Pallet, Matrix 142, 3R-691.1-142

.....

- Fixed index positions 4x90°
- Permissible press load 75 ton
- Permissible torque 300 Nm
- Required drawbar 3R-695.2-142 or similar
- Adapted for automatic changing
- Weight 1.2 kg.

Note: Not self carrying, requires extra support.

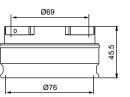


#### Drawbar, Matrix 142, 3R-695.2-142RS

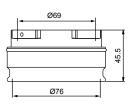
- Rust resistant
- Weight 0.5 kg.

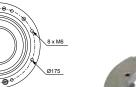
Note: In automation the gripper has to grip on the pallet and not on the drawbar.











#### Collet chuck ER20, Matrix 142, 3R-699.20-142D

The pallet can be flipped over to gain access from rear side.

- Range for collets Ø1-13 mm
- Recommended drawbar 3R-695.2-142
- Adapted for automatic changing
- Weight 3.1 kg.

#### Collet chuck ER40, Matrix 142, 3R-699.40-142D

The pallet can be flipped over to gain access from rear side.

- Range for collets Ø3-30 mm
- Recommended drawbar 3R-695.2-142
- Adapted for automatic changing
- Weight 3.4 kg.



#### Adapter, Matrix 142-Capto C6, 3R-SP30752

------

From Matrix 142 to Capto C6 system.

- Solid XY-references
- Rust resistant
- Recommended clamping torque 30 Nm
- Adapted for automatic changing
- Weight 3.9 kg.



#### Adapter, Matrix 142-Macro, 3R-SP30997

------

From Matrix 142 to Macro system.

- Required drawbar 3R-605.1
- Fixed index positions 4x90°
- Adapted for automatic changing
- Hardened references
- Clamping force 6 000 N
- Permissible torque 300 Nm
- Reuired air pressure, 6±1 bar
- Weight 7 kg.



#### Check ruler, Matrix 142, 3R-696.1-142

For setting flatness and angular positions. Ground hole for centering.

- Ready for code carrier
- Measuring length 100 mm.
- Adapted for automatic changing
- Weight 3.4 kg.







Ø142


Z 90

Matrix application: Pallet with special fixture for protruding workpiece in this case a "hip joint"

#### Pneumatic chuck, Matrix 185, 3R-690.1-185

Chuck for permanent mounting on the machine table or into a PM press.

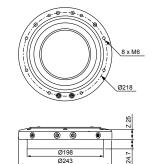
- Fixed index positions 4x90°
- Hardened references
- Clamping force 20 000 N
- Permissible torque 600 Nm
- Required drawbar 3R-695.2-185
- Required air pressure, 6±1 bar
- Weight 9 kg.



# Pneumatic built-in chuck, Matrix 185, 3R-SP28268

Chuck for permanent mounting in the machine table or into a PM press.

- Fixed index positions 4x90°
- Solid XY-References
- Hardened references
- Clamping force 20 000 N
- Permissible torque 600 Nm
- Required drawbar 3R-695.2-185
- Required air pressure, 6±1 bar
- Weight 10.6 kg.



### Drawbar, Matrix 185, 3R-695.2-185

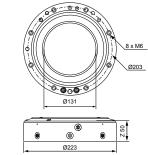
• Weight 0.8 kg.

Note: In automation the gripper has to grip on the pallet and not on the drawbar.

### Pneumatic chuck, Matrix 185, 3R-690.1-185-RS

Rust resistant chuck for permanent mounting on the machine table.

- Fixed index positions 4x90°
- Rust resistant
- Solid XY-References
- Hardened references
- Clamping force 20 000 N
- Permissible torque 600 Nm
- Required drawbar 3R-695.2-185RS
- Required air pressure, 6±1 bar
- Weight 9 kg.



#### Pallet, Matrix 185, 3R-691.1-185

- Fixed index positions 4x90°
- Permissible press load 100 ton
- Permissible torque 600 Nm
- Required drawbar 3R-695.2-185 or similar
- Adapted for automatic changing
- Weight 1.7 kg.

Note: Not self carrying, requires extra support.

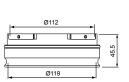


#### Drawbar, Matrix 185, 3R-695.2-185RS

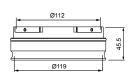
- Rust resistant
- Weight 0.8 kg.

Note: In automation the gripper has to grip on the pallet and not on the drawbar.







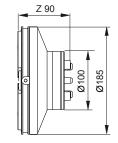



#### Chuck adapter, Matrix 185-Macro, 3R-SP29998

From Matrix 185 into Macro system. Chuck adapter with built-in Macro chuck.

- Required drawbar 3R-605.1
- Built in height 90 mm
- Hardened references
- Weight 8 kg.













#### Check ruler, Matrix 185, 3R-696.1-185

For setting flatness and angular positions. Ground hole for centering.

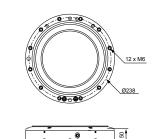
- Ready for code carrier
- Measuring length 125 mm.
- Adapted for automatic changing
- Weight 5.7 kg.



#### Pneumatic chuck, Matrix 220, 3R-690.1-220

Chuck for permanent mounting on the machine table or into a PM press.

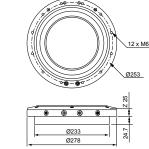
- Fixed index positions 4x90°
- Hardened references
- Clamping force 23 000 N
- Permissible torque 600 Nm
- Required drawbar 3R-695.2-220
- Required air pressure, 6±1 bar
- Weight 11 kg.



## Pneumatic built-in chuck, Matrix 220, 3R-SP28340

Chuck for permanent mounting in the machine table or into a PM press.

- Fixed index positions 4x90°
- Solid XY-References
- Hardened references
- Clamping force 23 000 N
- Permissible torque 600 Nm
- Required drawbar 3R-695.2-220
- Required air pressure, 6±1 bar
- Weight 10.6 kg.



#### Pallet, Matrix 220, 3R-691.1-220

- Fixed index positions 4x90°
- Permissible press load 150 ton
- Permissible torque 600 Nm
- Required drawbar 3R-695.2-220 or similar
- Adapted for automatic changing
- Weight 2.6 kg.

Note: Not self carrying, requires extra support.

#### Pneumatic chuck, Matrix 220, 3R-690.1-220-RS

Rust resistant chuck for permanent mounting on the machine table.

- Fixed index positions 4x90°
- Rust resistant
- Solid XY-References
- Hardened references
- Clamping force 23 000 N
- Permissible torque 600 Nm
- Required drawbar 3R-695.2-220RS
- Required air pressure, 6±1 bar

.....

• Weight 11 kg.

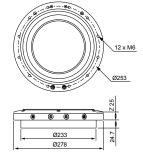


## Pneumatic build-in chuck, Matrix 220, 3R-SP28340-RS

Rust resistant chuck for permanent mounting in the machine table.

- Fixed index positions 4x90°
- Rust resistant
- Solid XY-References
- Hardened references
- Clamping force 23 000 N
- Permissible torque 600 Nm
- Required drawbar 3R-695.2-220RS
- Required air pressure, 6±1 bar
- Weight 10.6 kg.





#### Drawbar, Matrix 220, 3R-695.2-220

• Weight 1.3 kg.

Note: In automation the gripper has to grip on the pallet and not on the drawbar.



## Matrix 220 & accessories

#### Drawbar, Matrix 220, 3R-695.2-220RS

- Rust resistant
- Weight 0.8 kg.

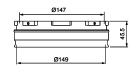
Note: In automation the gripper has to grip on the pallet and not on the drawbar.

#### Check ruler, Matrix 220, 3R-696.1-220

For setting flatness and angular positions. Ground hole for centering.

- Ready for code carrier
- Measuring length 150 mm.
- Adapted for automatic changing
- Weight 7.5 kg.









------



------

Matrix application: The pallet is turnable for machining of both sides of a optical lens.

Air unit, 3R-611.2 Foot operation of pneumatic chucks.

Air unit, 3R-611.4 Unit for operation of pneumatic chucks. Two functions, opened/closed.

Code carriers, 3R-863.01-10

With pre-programmed unique identity, designed for pallet use.

• Supplied in sets of 10.





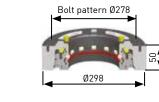


## Matrix 260

#### Pneumatic chuck, Matrix 260, 3R-690.1-260

Chuck for permanent mounting on the machine table or into a PM press.

- Fixed index positions 4x90°
- Hardened references
- Clamping force 28 000 N
- Permissible torque 600 Nm
- Required drawbar 3R-695.2-260
- Required air pressure, 6±1 bar
- Weight 13 kg.



#### Pallet, Matrix 260, 3R-691.1-260

------

- Fixed index positions 4x90°
- Permissible press load 200 ton
- Permissible torque 600 Nm
- Required drawbar 3R-695.2-260 or similar
- Adapted for automatic changing
- Weight 3.2 kg.

Note: Not self carrying, requires extra support.

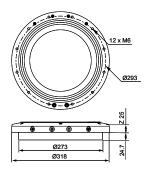
## Pneumatic built-in chuck, Matrix 260, 3R-SP28345

Chuck for permanent mounting in the machine table or into a PM press.

- Fixed index positions 4x90°
- Solid XY-References
- Hardened references
- Clamping force 28 000 N
- Permissible torque 600 Nm
- Required drawbar 3R-695.2-260
- Required air pressure, 6±1 bar
- Weight 12.6 kg.



.....



#### Drawbar, Matrix 260, 3R-695.2-260

• Weight 1.5 kg.

Note: In automation the gripper has to grip on the pallet and not on the drawbar.





#### Check ruler, Matrix 260, 3R-696.1-260

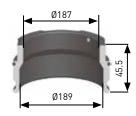
For setting flatness and angular positions. Ground hole for centering.

.....

- Ready for code carrier
- Measuring length 200 mm.
- Adapted for automatic changing
- Weight 10 kg.



# $\bigcirc$



## GPS 240

- ... reduces setting-up times.
- ... ensures precision and quality.
- ... is sealed against dirt and swarf.
- ... has lightweight pallets.
- ... suitable for automatic changing with System 3R's automation program.

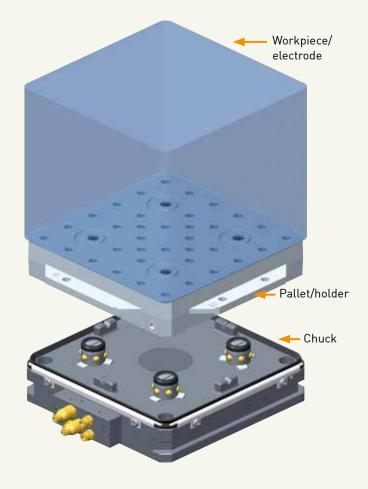
The machining zero point is defined by the centre of the chuck in the GPS 240 system. The chuck can be mounted on the machine table of any machine tool.

The standardised hole pattern of the pallet allows the fixation of workpieces, fixtures and accessories such as vices, three-jaw chucks and magnetic tables from below. This gives collision-free mounting, even with five-sided machining.

The economical, pressure-die-cast aluminium pallets are very light, making them also suitable for manual handling. Naturally the GPS 240 is also suitable for automatic changing.

The chuck seal prevents dirt penetrating between the chuck and the pallet. This simplifies maintenance and lengthens the life of the components. A lifting mechanism which operates on locking/opening protects the references when loading heavy workpieces.

- + Repetition accuracy within 0.002 mm
- + Indexing accuracy within 0.005 mm
- + Locking force 30 000 N (with force boost 60 000 N)
- + Fixed index positions 4x90°
- + Required air pressure, pneumatic chuck 6 bar
- + Recommended max workpiece weight 150kg.



Die-cast aluminium pallets with standardised hole pattern or solid aluminium pallets.

The Z-references are airblast cleaned, through nozzles in the Z-references of the chuck. Pallet with handles for manual pallet handling or automated pallet change by robot.

A lifting mechanism which operates on clamping /releasing protects the references when loading heavy workpieces.

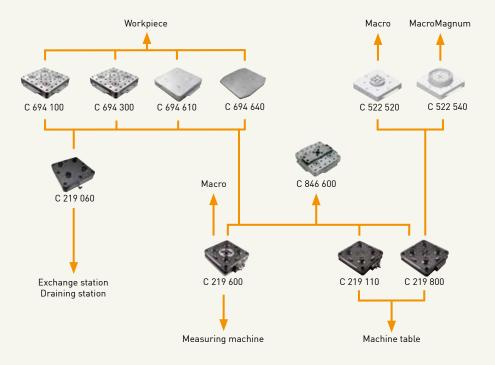
Spring loaded clamping mechanism. Releasing by air.

Seal for a completely sealed chuck-pallet interface against dirt and swarf.

Hardened chuck body with prisms for X/Y centring made out of one piece for maximum stability. Indexing 4 x 90°.

Connection bloc.

## GPS 240 – Chucks



Chucks, square	Article number	Feature
Pneumatic automatic/manual	C 219 110	for manual & automatic machining operations
Pneumatic automatic/manual	C 219 600	built-in pneumatic Macro chuck
Pneumatic automatic/manual	C 219 800	connection from below, 2-fold Airdock
Pneumatic automatic/manual	C 210 060	dummy chuck

Pallets, square		Article number	Feature	Size (mm)
Cast aluminium	Q	C 694 100		240x240
Cast aluminium	Q	S 694 300	ground	240x240
Solid aluminium	×////	S 694 610		240x240
Solid aluminium	×////	C 694 640		300x300

VIII Pallet with coined cams.


 $\ensuremath{\mathbb{O}}$  Pallet with spring-loaded pin.

## GPS 240 - Chucks

#### GPS 240 Chuck automatic, C 219 110

Pneumatic table chuck, mainly intended for applications in die-sinking EDM machines.

- Required air pressure 6 bar
- 5 air connections
- Repetition accuracy 0.002 mm
- Indexing accuracy 0.005 mm
- Clamping force 30 000 N/60 000 N
- Recommended control unit C 810 830
- Air-blast cleaning of the references
- Weight 17 kg.





## GPS 240 Pneumatic chuck with built-in Macro chuck, C 219 650

Pneumatic chuck with built-in Macro chuck. Intended mainly for measuring machines.

The following pallets can be mounted in GPS 240 by means of C 219 650: Macro 54x54 mm and Macro 70x70 mm

- Required air pressure 6 bar
- Air-blast cleaning of the references
- Weight 22 kg.

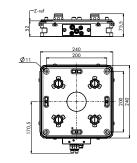


## GPS 240 Chuck automatic with 2-fold Airdock, C 219 800

For manual and automatic machining operations.

- Builing-in height 52 mm
- Air connections positioned centrally on the underside prism Z-claing clamping/releasing Turbo/ventilation
- Medium connection 2-fold
- Clamping force 30 000 N/60 000 N
- Weight 17 kg.



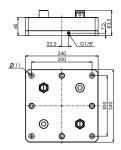


#### GPS 240 Dummy chuck, C 210 060

Dummy chuck for clamping a GPS 240 pallet on a exchange or draining station.

- Required air pressure 6 bar
- Weight 9.5 kg.







## GPS 240 – Pallets

#### GPS 240 Pallet 'EDM/Grinding', C 694 100

#### Cast aluminium pallet.

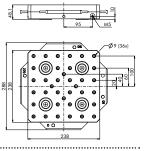
- Construction height 48.1 ±0.01 mm
- X/Y-centring with spring-loaded pin
- Recommended workpiece weight 100 kg
- Supplied with C 531 500 sealing plugs
- Weight 4.8 kg

#### S 500 090

• Set of 4x C 694 100


#### S 500 100

• Set of 10x C 694 100



#### GPS 240 Master pallet, C 846 600

The pallet has a ground reference ruler and a ground indication hole for alignment of the references.



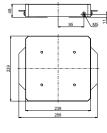
#### GPS 240 Pallet 240x240 mm, C 694 610

#### Solid aluminium pallet.

Suitable for fixtures and accessories.

- Prepared for automation.
- Construction height 48 ±0.01 mm
- X/Y-centring with coined cam
- Recommended workpiece weight 150 kg.
- Weight 7.4 kg





#### GPS 240 Pallet 'Adaptation', C 694 300

Ground cast aluminium pallet.


Suitable for fixtures and accessories.

- Prepared for automation.
- Construction height 48.0 ±0.005 mm
- X/Y-centring with spring-loaded pin
- Recommended workpiece weight 100 kg
- Supplied with C 531 500 sealing plugs
- Weight 4.8 kg

 $\bigcirc$ 

 $\bigcirc$ 

V*III* 





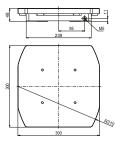
#### GPS 240 Pallet 300x300 mm, C 694 640

#### Solid aluminium pallet.

Suitable for fixtures and accessories.

- Prepared for automation.
- Construction height 48 ±0.01 mm
- X/Y-centring with coined cam
- Recommended workpiece weight 150 kg.
- Weight 9 kg





V///

Y Pallet with coined cams.

Pallet with spring-loaded pin.

 $\bigcirc$ 

### GPS 240 - Accessories

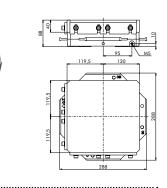


#### GPS 240 Magnetic table, C 694 260

High-precision magnetic plate for grinding work and for erode.

\_\_\_\_\_

- Magnetic field height 5 mm
- Holding force 100 N/cm<sup>2</sup>
- Dimensions 240x240x88 mm
- Weight 23 kg.



. . . . . . . . . .

.....

\**-**

Q

#### Pneumatic chuck adapter, GPS 240-MacroMagnum, C 522 540

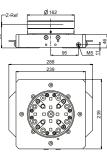
Chuck adapter with built-in pneumatic Macro Magnum chuck for mounting in C 219 800.


• Built-up height 80 mm

C 694 300

- X/Y-centring with springy cams, hardened, stainless
- MacroMagnum chuck 3R-90809.03
- Drawbar 3R-605.1 or 3R-605.4
- Adapted for automatic changing
- Weight 11.7 kg.







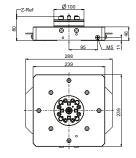
#### Pneumatic chuck adapter, GPS 240-Macro, C 522 520

\**-**

## Chuck adapter with built-in pneumatic Macro chuck for

- mounting in C 219 800.
- Built-up height 80 mm
- X/Y-centring with springy cams, hardened, stainless
- Macro chuck 3R-24460
- Drawbar 3R-605.1 or 3R-605.4
- Adapted for automatic changing
- Weight 8.5 kg.







## GPS 240 – Accessories

#### **GPS 240 Controllers**

#### C 810 830

Unit for controlling pneumatic chucks C 219 110.

• 4 connections – X/Y-locating – air-blast cleaning of Z – open/lock – turbo/ventilation.



#### C 810 850

Unit to control two pneumatic chucks.

5 connections – X/Y-locating – air-blast cleaning of Z – open/lock – turbo/ventilation – ventilation tube.



#### C 810 810

Unit for controlling pneumatic chucks C 219 600.

 6 connections - X/Y-locating – air-blast cleaning of Z – clamping/releasing – turbo/venting – Macro clamping/releasing – Macro air-blast cleaning of Z / turbo

#### GPS 240 Spare parts set, S 220 000

Contains all elements for a normal service.

- Suitable for all square chucks
- Recommendation: every 2 years if used manually and annually if used in the automation system.

.....







#### GPS 240 Chuck seal, C 219 007

The chuck seal is a wear part which should be replaced every three to six months.

.....

- Material Viton
- Supplied singly



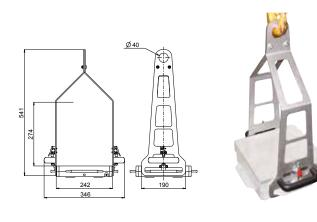


#### GPS 240 Lifting grip, C 810 960

Lifting gear for handling GPS 240 pallets 240x240 mm.

.....

• Weight 2.9 kg.





## GPS 240 – Accessories

#### GPS 240 Seals, C 531 250

- To seal the holes in the four clamping elements of the pallet.
- Material elastomer
- Supplied in sets of 20.

#### GPS 240 Reference protectors, C 531 210

- To protect the Z-reference of the pallet.
- Supplied in sets of 20.





.....



#### GPS 240 Sealing plugs, C 531 500

.....

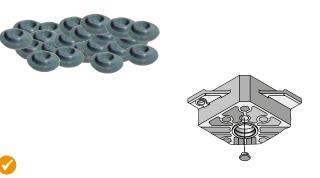
Plugs for sealing GPS 240 pallets.

Code carriers, 3R-863.01


GPS 240 pallets.

**3R-863.01-10** • Sets of 10 pieces.

• Supplied in sets of 40.



.....



#### Code carrier, fixture, C 960 740

Fixture for code carrier 3R-863.01-10.

• The code carrier can be clicked into position.



With pre-programmed unique identity, designed for











## GPS 240 - User kits

#### GPS 240 Clamp kit, C 810 870-XX

E 030 220 clamp (x4) E 010 144 washer M10 (x4) E 010 143 washer M8 (x4) E 000 428 Allen screw M10x45 (x4) E 000 354 Allen screw M8x45 (x4) **01** E 040 030\* T-slot nut M10x12 (x4) 02 E 040 031\* T-slot nut M10x14 (x4) 03 E 040 032\* T-slot nut M10x16 (x4) 04 E 040 033\* T-slot nut M10x18 (x4) E 040 020\* T-slot nut M8x12 (x4) 05 E 040 021\* T-slot nut M8x14 (x4) 06 E 040 022\* T-slot nut M8x16 (x4) 07 E 040 023\* T-slot nut M8x18 (x4) 08 \* When ordering, state the required

\* When ordering, state the required dimension of the T-slot nut.





#### GPS 240 Presetting station, C 810 650

For alignment of workpieces on GPS 240 pallets.

- Parallelism 0.005 mm
- Required air pressure 6 ±1 bar
- Supplied with dial indicator, dial indicator holder and actuator.



#### GPS 240 Clamp strip kit, C 810 880-XX

- C 810 881 undrilled clamp strip (x2)
- E 010 144 washer M10 (x4) E 010 143 washer M8 (x4)
- E 010 143 Washer M8 (x4) E 000 428 Allen screw M10x45 (x4)
- E 000 354 Allen screw M10445 (x4)
- **01** E 040 030\* T-slot nut M10x12 (x4)
- 02 E 040 031\* T-slot nut M10x14 [x4]
- **03** E 040 032\* T-slot nut M10x16 (x4)
- **04** E 040 033\* T-slot nut M10x18 (x4)
- **05** E 040 020\* T-slot nut M8x12 (x4)
- **06** E 040 021\* T-slot nut M8x14 (x4) **07** E 040 022\* T-slot nut M8x16 (x4)
- **08** E 040 023\* T-slot nut M8x18 (x4)

\* When ordering, state the required dimension of the T-slot nut.





## Dynafix

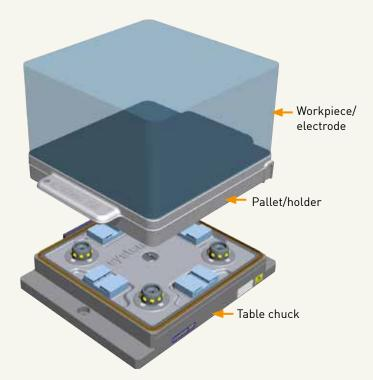
- ... allows machining with optimal cutting data
- ... reduces setting-up times
- ... ensures precision and quality
- ... gives access to System 3R's entire product range
- ... is suitable for automatic changing with System 3R's automation program.


Dynafix permits machining with optimal cutting data, without sacrificing accuracy and quality. The easy-to-handle aluminium pallets have reference elements of high-alloy steel with directly measurable Z-references.

Locking mechanism with built-in soft-landing function protects the references and simplifies handling in applications involving heavy workpieces. In addition, automatic air-blast cleaning of the Z-references and peripheral sealing make Dynafix a practical and userfriendly reference system which minimises setting-up times, increases machine capacity and provides a basis for automated production.

Dynafix as the basic means of fixing to the machine table gives unsurpassed flexibility in terms of workpiece size. Using chuck adapters provides access to practically every reference system in System 3R's extensive produkt range. Rapid, precise pallet changing in sizes from Ø25 mm to 400 x 400 mm in the same basic mounting – manually or automatically.

- + Repetition accuracy within 0.002 mm
- + Locking force 60 000 N
- + Fixed index positions 4x90°
- + Required air pressure, pneumatic chuck 6±1 bar.





Chucks	Article number	Feature
Pneumatic	3R-770-1	
Pneumatic	90356.10	for chuck adapters, with mounting flange
Pneumatic	90576.05	for chuck adapters, without mounting flange
Pneumatic	3R-770-5	for five-axis machines
Pneumatic	90718.04	vibration-damped
Pneumatic	3R-770.19-1	3Refix holes
Pneumatic	3R-770.6-1	built-in pneumatic Macro chuck
Pneumatic	D-20130	through hole Ø110 mm.
Pneumatic	D-20167	load station

## **Dynafix – Chucks**

#### Pneumatic chuck, 3R-770-1

Pneumatic table chuck.

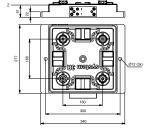
- Required air pressure 6±1 bar
- Fixed index positions 4x90°
- Recommended actuator 3R-611.4 or 3R-611.2.
- Air-blast cleaning of the Z-references
- Weight 24.5 kg.

#### Pneumatic chuck, 3R-770.19-1

Pneumatic table chuck with 3Refix-holes.

- 3Refix Ø20 mm
- Required air pressure 6±1 bar
- Fixed index positions 4x90°
- Recommended actuator 3R-611.4 or 3R-611.2
- Air-blast cleaning of the Z-references
- Weight 24.5 kg.





.....

#### **Pneumatic chuck**

Pneumatic chucks with extra connections for automatic chuck adapters.

Note: Requires two control units.

- Required air pressure 6 ±1 bar
- Fixed index positions 4x90°
- Air-blast cleaning of the Z-references.

#### 90356.10

With fixing lugs.

• Weight 24.5 kg.

#### 90576.05

Without fixing lugs.

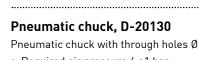
• Weight 23.5 kg.



#### Pneumatic chuck, VDP, 90718.04

#### Pneumatic vibration-damped chuck.

- Required air pressure 6 ±1 bar
- Fixed index positions 4x90°
- Air-blast cleaning of the Z-references.



- Fixed index positions 4x90° • Air-blast cleaning of the Z-references
- Weight 22 kg.



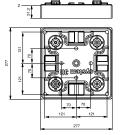


Pneumatic chuck, 3R-770-5

Pneumatic table chuck for applications in five-axis machines. Air connection from below.

- Required air pressure 6 ±1 bar
- Fixed index positions 4x90°
- Air-blast cleaning of the Z-references
- Weight 23.5 kg.





Pneumatic chuck with through holes Ø110 mm.

• Required air pressure 6 ±1 bar

86 System 3R tooling for electrode manufacturing & EDMing


## Dynafix – Chucks



#### Pneumatic chuck, 3R-770.6-1

Pneumatic chuck with integrated Macro chuck. For CMM machines.

- Required air pressure 6 ±1 bar
  Fixed index positions 4x90°
- Air-blast cleaning of the Z-references
- Weight 32 kg.



#### Pneumatic dummy chuck, D-20167


To use as a load station for pallets with workpieces.

- Rust resistant
- Prepard for sensor 05-7041
  Clamping force 5 000 N
- Max load weight 250 kg
- Weight 11 kg.





## Dynafix – Chuck adapters



Chuck adapters	Article number	Feature
Pneumatic	90356.22	Dynafix 🕨 Macro
Pneumatic	90356.21	Dynafix 🕨 MacroCombi
Pneumatic	90356.20	Dynafix ► MacroMagnum

## Pneumatic chuck adapter, Dynafix-Macro, 90356.22

Chuck adapter with built-in pneumatic Macro chuck for mounting in 90356.10 or 90576.05.

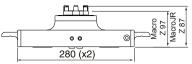
## Pneumatic chuck adapter, Dynafix-MacroCombi, 90356.21

.....

Chuck adapter with built-in pneumatic MacroCombi chuck for mounting in 90356.10 or 90576.05.









# 280 (x2)

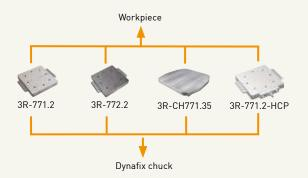
## Pneumatic chuck adapter, Dynafix-MacroMagnum, 90356.20

Chuck adapter with built-in pneumatic MacroMagnum chuck for mounting in 90356.10 or 90576.05.





## Dynafix – Pallets

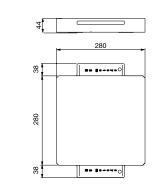


Pallets	Article number	Feature
Aluminium	3R-771.2	milled
Aluminium	3R-772.2	ground
Aluminium	3R-CH771.35	
Aluminium	3R-771.2-HCP	milled, HCP robot grip

#### Pallet 280x280 mm, 3R-771.2

Milled aluminium pallet.

- Adapted for automatic changing
- Ready for code carrier
- Flatness 0.04 mm
- Thickness tolerance +0.05/-0 mm
- Weight 6 kg.



.....

#### Pallet with HCP robot grip, 3R-771.2-HCP

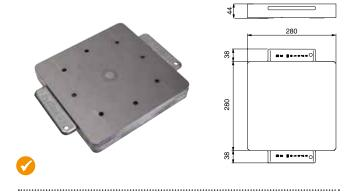
Milled pallet with HCP robot grip mounted on pallet side.

- Prepared for through holes (sealed at delivery)
- Adapted for automatic changing.
- Load weight 150 kg.
- Weight 6.5 kg.

#### Pallet 280x280 mm, 3R-772.2

Ground aluminium pallet.

- Adapted for automatic changing
- Ready for code carrier
- Flatness 0.005 mm
- Thickness tolerance -0.1/-0.14 mm
- Weight 6 kg.



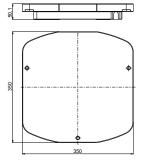
#### Pallet 350x350 mm, 3R-CH771.35

Aluminium pallet.

- Adapted for automatic changing.
- Ready for code carrier
- Weight 12.1 kg.







## Dynafix – Accessories

#### Reference elements, 3R-771.7

Reference kit for users who want to make their own pallets or fixtures.

#### Master pallet, 3R-776.1-2

For alignment of the Dynafix references. With ground reference rulers, hole and surface.

- Adapted for automatic changing
- Ready for code carrier
- Weight 8 kg.



#### Clamping force meter kit, 3R-SSP115-BASE

For both pneumatic and manual chucks. This stand alone unit in combination with individual drawbars or drawbar kits, able to cover MacroJunior, Macro, MacroMagnum and Dynafix.

------

Note: Require drawbars with bayonet interface similar to 3R-605.1.

- Add-on kit for use in Dynafix, 3R-SSP115-DYN
- Operating temp. +10 to +40° C
- Gauge size Ø90x47 mm
- Working range 1-22 kN
- Deviation ± 0.1 kN.
- Weight: Display 0.34 kg. Gauge 1.3 kg.



Add-on kit, 3R-SSP115-DYN

Add-on kit for 3R-SSP115-BASE




.....

## Maxi

- ... reduces setting-up times.
- ... is user-friendly.
- ... gives access to a large part of System 3R's product range.





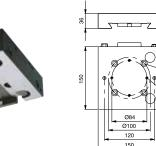


## Maxi – Chuck & pallet

#### Manual chuck, 3R-27.2

For mounting on the machine spindle or on a machine table.

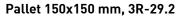
- Immersible
- Maximum electrode weight 500 kg
- Mechanical locking
- Weight 5 kg.



Ø9 (4x)

Ø8 (2x)

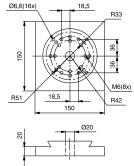
M6(4x)



Pallet with 16 clearance holes for M6 screws and eight M6 threads.

- Hardened
- Weight 4.6 kg.









## Mini

- ... reduces setting-up times.
- ... gives rapid and precise mounting.
- ... is suitable for automatic changing with System 3R's automation program.

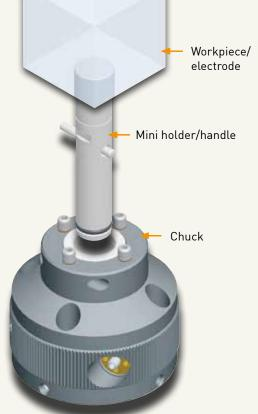
#### Mini

The ancestor of the reference systems! The introduction of the Mini system in the early 1970s created the basis for efficient electrode production and spark-erosion machining. Electrodes could now be produced mounted on inexpensive holders. Subsequent alignment of the electrodes in the spark-erosion machine was eliminated. The Mini system introduced the precision and flexibility that had until then been absent from spark erosion technology.

The Mini system provides rapid and exact mounting of the electrode holders in hydraulic quick-change chucks. This high change accuracy is achieved thanks to the two chambers of the hydraulic system, which expand uniformly and provide symmetrical locking against the fixed Z reference with angular location.

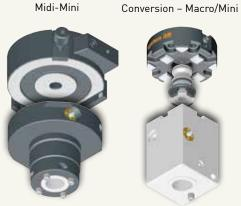
The Mini system is a "Reverse Reference System", in which the chuck adapts itself to the electrode holder, which is why all electrode holders must be exactly alike - in diameter, roundness, straightness and hardness - to meet the accuracy requirements.

Even today, the Mini system is probably the most widespread reference system in the world.



+ Clamping force - 4000 N.

#### Upgrade options:



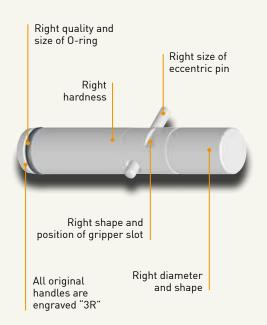


19

Adapter - Macro/Mini

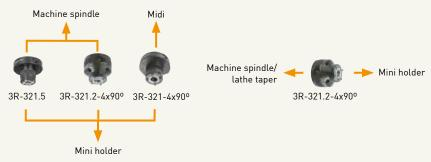


What distinguishes the original from a pirate copy:



Note: Warranty undertakings only apply if genuine System 3R parts have been used.

## Mini – Chucks



Spindle chucks	Article number	Feature
Manual	3R-321.5	Midi ► Mini
Manual	3R-321.2-4x90°	
Manual	3R-321-4x90°	
Lathe chuck	Article number	Feature
Manual	3R-321.2-4x90°	

#### Manual chuck, 3R-321.5

Hydraulic chuck for mounting on machine spindle with 3R-A3620.

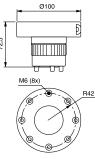
- Fixed index positions 4x90°
- Flushing connection
- Weight 1.8 kg.

#### Manual chuck adaper, Midi-Mini, 3R-321-4x90°

Hydraulic chuck for mounting on machine spindle with Midi system.

- Fixed index positions 4x90°
- Flushing connection
- Weight 1.3 kg.





26.6(4x) R33

38.5

Ø8


#### Manual lathe chuck, 3R-321.2-4x90°

Hydraulic chuck with set screws, for mounting on a lathe taper.

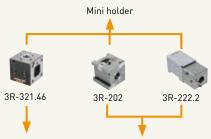
.....

- Fixed index positions 4x90°
- Weight 1.3 kg.



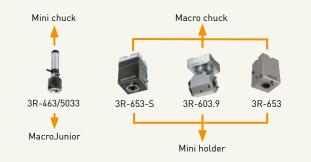


## Mini – Table chucks, chuck adapters & rotating spindle



Machine table Machine table/Wire EDM machine

Table chucks	Article number	Feature
Manual	3R-321.46	vertical and horizontal
Manual wire EDM	3R-202	stainless steel. Vertical and horizontal
Manual wire EDM	3R-222.2	stainless steel



Article number	Feature
3R-463/5033	Mini ► MacroJunior 50 mm
3R-603.9	Macro ► Mini 90º, rust resistant
3R-653	Macro ► Mini, rust-resistant
3R-653-S	Macro ► Mini
	3R-463/5033 3R-603.9 3R-653





	Collets		
Rotating spindle	Article number	Feature	
Vertical	3R-1.321-HS	tubular electrodes	

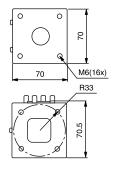
## Mini – Table chucks, chuck adapters & rotating spindle

#### MiniBlock, 3R-321.46

Manual hydraulic chuck for vertical or horizontal mounting on the machine table.

- Fixed index positions 4x90°
- Weight 2.3 kg.





.....

### Ø

#### Rotating spindle, 3R-1.321-HS

Electric spindle for tubular electrodes in collets ER16.

- Supplied with collet set 3R-ER16E
- Electrode sizes Ø0.5 10 mm.
- Speed range 200 2000 rev/min.
- Recommended maximum flushing pressure 40 bar.
- Weight 1.4 kg.





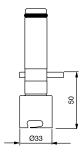
## Manual chuck adapter, Mini-MacroJunior, 3R-463/5033

For mounting MacroJunior holders in the Mini system. Axial locking screw with channel for flushing through the electrode. Note: For EDM machining only.

- Adapted for automatic changing
- Fixed index positions 3x120°
- Weight 0.8 kg.

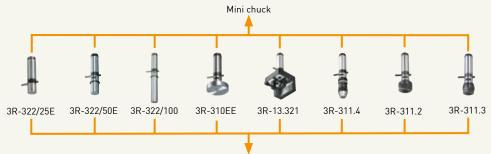
........







## Mini – Electrode holders



Workpiece/electrode

Electrode holder	Article number	Feature
Electrode holder Ø20 mm	3R-322/25E	25 mm
Electrode holder Ø20 mm	3R-322/50E	50 mm. automatic changing
Electrode holder Ø20 mm	3R-322/100	100 mm. automatic changing
Electrode holder	3R-310EE	flange Ø50 mm
Electrode holder	3R-13.321	square electrodes
Three-jaw chuck	3R-311.4	Ø0.1-3 mm
Collet chuck	3R-311.2	<Ø13 mm, ER20
Collet chuck	3R-311.3	<Ø10 mm, ER16

#### Electrode holder Ø20 mm

Holder with hardened reference part and unhardened electrode mounting part.

#### 3R-322/25S

- Electrode mounting part 25 mm
- Flushing duct
- Supplied in sets of 30 pcs
- Weight per set 7 kg.

#### 3R-322/50E

- Adapted for automatic changing
- Electrode mounting part 50 mm
- Flushing duct
- Supplied in sets of 30 pcs
- Weight per set 7.7 kg.

#### 3R-322/100

- Adapted for automatic changing
- Electrode mounting part 100 mm
- Flushing duct
- Supplied in sets of 10 pcs
- Weight per set 3.8 kg.

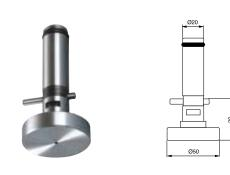


## Mini – Electrode holders & Accessories

#### Electrode holder, 3R-310EE

Holder with hardened reference part Ø20 mm and unhardened flange Ø50 mm.

- Adapted for automatic changing
- Electrode mounting part 39 mm
- Flushing duct
- Supplied in sets of 10 pcs.
- Weight per set 4 kg.



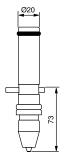
### •

#### Three-jaw chuck, 3R-311.4

Chuck Ø20 mm for Ø0.1-3 mm electrodes.

- Adapted for automatic changing
- Weight 0.3 kg.





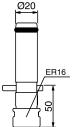
## V

#### Collet chuck ER16, 3R-311.3

Chuck Ø20 mm for collets ER16 with electrodes < Ø10 mm.

- Adapted for automatic changing
- Weight 0.2 kg.

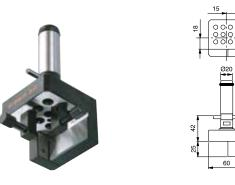




#### Electrode holder, 3R-13.321

Holder with hardened reference part  $\emptyset$ 20 mm for mounting square and flat electrodes.

- Max. workpiece: 32x28 mm
- Adapted for automatic changing
- Flushing duct
- Weight 1 kg.



.....

#### Collet chuck ER20, 3R-311.2

Chuck Ø20 mm for collets ER20 with electrodes < Ø13 mm.

- Adapted for automatic changing
- Weight 0.2 kg.





Ø

#### Check mandrel, 3R-23

Ground C-reference.

- Measuring length 100 mm
- Weight 0.6 kg.





## Mini – Accessories

#### Check ruler, 3R-314.2

- For setting angular positions.
- Measuring length 96 mm
- Weight 0.4 kg.



#### Microscope, 3R-4.321

With transformer (110/220V) for integral lighting.

- Magnification x25
- Centering location
- Field of view Ø6 mm
- Weight 0.6 kg.

#### Indicating spindle, 3R-3.321-2

- For measuring centre holes.
- Dial indicator required
- Weight 0.4 kg.



.....

## 

.....

#### Clip, 3R-301

- For angular fixing of Mini holders.
- Supplied in sets of 10 pcs.





#### Adapter plate, 3R-601.6

For mounting (for example) rotating spindles in the Macro system.

- MacroHP coupling
- Rust-resistant.



#### **Soldering kit, 3R-403** For soldering electrode blanks on Mini holders.

• Supplied with flux.

A

#### Electrode cassette, 3R-150/5

- For Mini holder x30.
- Supplied in sets of 5 pcs.





## **3Refix**

- ... gives a definite position with fixed references
- ... minimal investment, cutting production costs
- ... fast setup with just a few simple manual actions
- ... the expanding mandrel minimises wear in the reference holes.

#### **Increased productivity**

need not mean heavy investments in new machines.

3Refix is remarkably simple way to lay a solid foundation from which to view the future with confidence – tool up without indication and cut your production costs!

3Refix technology is based on a modular hole pattern with 100x100 mm pitch and 20 mm diameter reference holes. The reference tables have clearly-marked reference holes – A1, A2, B1, B2 etc – and every accessory has two 20 mm diameter holes, which pick up the references from the table. The R0-hole gives the X/Y-position and the R1-hole gives the angle relative to the axes of the machine. This makes it possible to set up the workpiece without the need for alignment and gauging afterwards. So 3Refix accessories provide an unmistakable and fixed position with known references.

The accessories in the 3Refix range usually have a reference height of 30 mm, among other things to allow machining straight through the workpiece. The design also allows a flush pot to be pushed in under the workpiece during EDM machining.

The full effect of 3Refix technology is attained by consistent application with general systemization and standardization of all machine tables and accessories. System 3R can supply reference tables for practically all types and sizes of machines – reference tables that give a distinct interface between machine table and auxiliary tool.

With the aid of 3Refix you can very quickly change the set-up of the machine from one machining operation to another in a few simple operations – **One Minute Set-up!** 





+ Repetition accuracy 0.005 mm.





3Refix expanding mandrels (2 pcs) determines the position. First 3Refix mandrel is to determine X/Y-position and the second to determine the angle.

## 3Refix

#### **Reference tables**

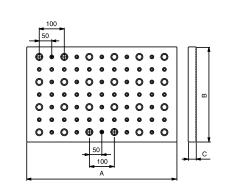
Reference tables of structurally-stable toughened steel (270-320 HB). Hardened bushes in dead-end holes for 3Refix mandrels Ø20 mm at 100x100 mm modular spacing, as well as M12 tapped mounting holes with 50x50 mm modular spacing.

Note: Customised reference tables can be made to order.

Note: Hardened reference tables (650-700 HB) can be made to order.

Use the order form at the end of the catalogue.





3R-936-60.38

- A = 600 mm B = 380 mm
- C = 32 mm
- Weight 55 kg.

#### 3R-936-85.40

- A = 850 mm
- B = 400 mm
- C = 32 mm
- Weight 83 kg.

#### 3Refix mandrel

Note: When positioning with 3Refix mandrels –always tighten the expanding mandrel in the R<sup>0</sup> hole first.

#### 3R-901-10E-TX

- 3Refix Ø10 mm
- Recommended tightening torque 4 Nm
- Supplied in sets of 10 pcs.
- Weight per set 0.2 kg.



#### 3R-901-10RS

- 3Refix Ø10 mm
- Rust-resistant
- Recommended tightening torque 4 Nm
- Supplied singly
   Wainht 0.02 km
- Weight 0.02 kg.

#### Slotted bushes, 3R-903-XX.XX

Bushes of hardened spring steel 54 HRC.

- Bore 20 mm, height 20 mm.
- Supplied in 2 pcs.
- Weight per set 0.1 kg.

-
T

3R-901-20RS

3R-901-20E

• 3Refix Ø20 mm

- 3Refix Ø20 mm
- Rust-resistant
- Recommended tightening torque 10 Nm
- Supplied singly
  Weight 0.1 kg
- Weight 0.1 kg.
- 3R-901-10E-TX 3R-901-20E

Outside diameter (mm)

Art. No.	Outsid
3R-903-20.235	23.5
3R-903-20.24	24
3R-903-20.25	25
3R-903-20.254	25.4
3R-903-20-256	25.6
3R-903-20.26	26
3R-903-20.275	27.5
3R-903-20.28	28
3R-903-20.295	29.5
3R-903-20.30	30
3R-903-20.315	31.5
3R-903-20.3175	31.75
3R-903-20.32	32
3R-903-20.34	34
3R-903.20.36	36
3R-903-20.38	38
3R-903.20.381	38.1
3R-903-20.40	40
3R-903-20.414	41.4
3R-903-20.42	42
3R-903-20.4445	44.45

101 System 3R tooling for electrode manufacturing & EDMing

Recommended tightening torque 10 Nm
Supplied in sets of 10 pcs.
Weight per set 1 kg.

## 3Refix

#### **Bushings**

Hardened steel, 60 HRC, for mounting in existing fixtures.



	3R-902-10E
Bore / mm.	10H7
Outside diameter / mm	15h6
Height / mm	12
Supplied in sets of	30

## **3R-902-20.0E** 20H6

28h6 20 10

Bore / mm.
Outside diameter / mm
Height / mm
Supplied in sets of

#### Plastic plug, 3R-915-20E

Plug to protect Ø20 mm hole from dirt.Supplied in sets of 50 pcs.

#### Plastic screw, 3R-915-M12E

To protect M12 holes with protective countersinking from dirt.

• Supplied in sets of 50 pcs.



### Torque wrench, 3R-614-04

For Ø10 mm 3Refix mandrels (3R-901-10E-TX). • 4 Nm.





#### Torque wrench, 3R-914-10

For Ø20 mm 3Refix mandrels (3R-901-20E). • 10 Nm.



0







## Accessories

#### Allen key, 3R-333-03

- 3 mm
- Supplied in 10 pcs.



.....

#### Collets, 3R-ER16E

Intended for Macro & MacroJunior.

#### Allen key, 3R-333-05

- 5 mm
- Supplied in 10 pcs.



------

•

#### Collets, 3R-ER20E

	•
Intended	for Macro.
Collet	Ø2-1 mm
Collet	Ø3-2 mm
Collet	Ø4-3 mm
Collet	Ø5-4 mm
Collet	Ø6-5 mm
Collet	Ø7-6 mm
Collet	Ø8-7 mm
Collet	Ø9-8 mm
Collet	Ø10-9 mm
Collet	Ø11-10 mm
Collet	Ø12-11 mm
Collet	Ø13-12 mm

0





#### Intended for Macro.

micenae			
Collet	Ø3-2 mm	Collet	Ø11-10 mm
Collet	Ø4-3 mm	Collet	Ø12-11 mm
Collet	Ø5-4 mm	Collet	Ø13-12 mm
Collet	Ø6-5 mm	Collet	Ø14-13 mm
Collet	Ø7-6 mm	Collet	Ø15-14 mm
Collet	Ø8-7 mm	Collet	Ø16-15 mm
Collet	Ø9-8 mm	Collet	Ø17-16 mm
Collet	Ø10-9 mm.	Collet	Ø18-17 mm
		Collet	Ø19-18 mm
		Collet	Ø20-19 mm.



## Accessories

#### Spacer plate, U-40266

For mounting of small electrodes in 3R-608.32, 3R-658.2E-S and 3R-658.4E-S.

Supplied in sets of.

- 1 mm x10 2 mm x10 3 mm x10
- 5 mm x10



#### Labels, 3R-LS288P

Supplied with marker pen.

- Size 6x19 mm
- Supplied in sets of 288 pcs.

3R	-	3R	1	3R	-	38		3R	
38	-	3R	-	3R		3R		3R	
3R	-	38		3R	-	3R	-	JR	-
3R	-	3R	-	3R	-	38		3R	-
38		3R	-	3R	-	3R		3R	-
38		3R		3R	-	3R		3R	-
38	_	3R		3R		38		3R	-
3R		3R		3R		3R	12	38	12
38	-	3R	22	3R	1	3R	100	3R	
38		3R		3R		38		3R	-
3R	-	3R	-	3R	-	3R		3R	-
38		3R		3R		38		3R	-
3R	-	3R		3R		38		3R	_
3R		3R		3R		3R		3R	-

.....

#### Nipple, 3R-SP20753

Nipple for manual operation by air gun of pneumatic chucks with R1/8" connecting thread.



## 

#### Code carriers, 3R-863.01-10

With pre-programmed unique identity, designed for Macro systems and Dynafix.

• Supplied in sets of 10 pcs.





# A wide range of Tooling and Automation products from a single source





#### **Tooling Catalogues**

- + Tooling for electrode manufacturing and EDMing
- + Tooling for wire EDMing
- + Tooling for Parts production
- + Tooling, Delphin modular Clamping System

#### **Automation Catalogues**

- + WorkPal1
- + WorkPartner 1+
- + Fanuc, six-axis robot
- + WSM WorkShopManager

For your own copy please contact your System 3R representative.

## Automation

#### Utilise every hour of the day and night!

An automatic production cell can generate revenue round the clock, seven days a week. Why be satisfied with 40 productive machine-hours a week when the same machine can achieve over 100 additional hours a week? Use every hour of the day and night for production!

WorkPal 1, WorkPartner 1+ and Fanuc - three "aces" which boost your productivity and sharpen your competitiveness.

And not least – they bring faster payback on the investments you made.

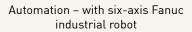


WorkPal 1 – modest demands, major benefits





WorkPartner 1+ – can serve two machines



## WSM – WorkShopManager

User-friendly Cell Management Software

Master workshop complexity and manage all control processes with our software. For manually controlled and automated processes.

- + Simplify the preparation of jobs
- + Easily execute the jobs in manual or automated machines
- + Monitor the process, change priorities and get utilization statistics
- + ID chip management to ensure highest process security.

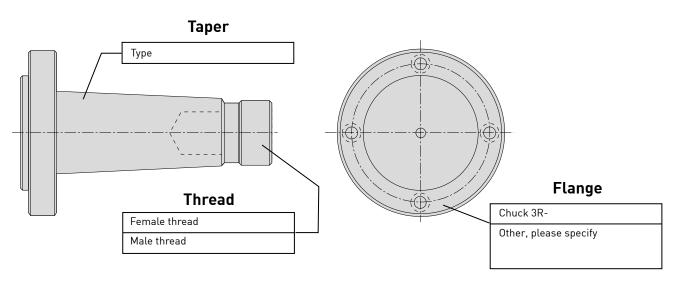




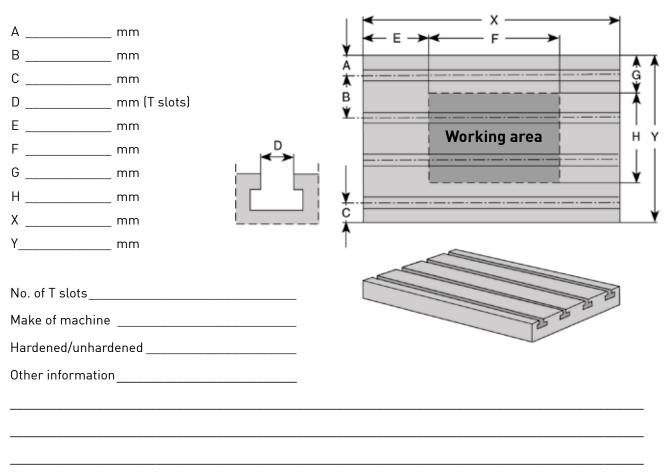
## Order form

Company	Phone
Contact	Date

#### Specification of taper attachment



#### Specification of 3Refix reference tables



## Index

3R-1.321-HS	96
3R-3.321-2	99
3R-4.321	99
3R-4.650	47
3R-6.300-EHS16	
3R-6.321-HS	37
3R-6.600-VHS	
3R-6.600-VS	
3R-13.321	
3R-23	
3R-27.2	92
3R-29.2	
3R-150/5	
3R-301	
3R-310EE	
	/0
3R-311.2	98
3R-311.3	
3R-311.4	
3R-314.2	
3R-321-4x90°	
SR-321-4x70 <sup>-</sup>	74
3R-321.2-4x90°	94
3R-321.5	
3R-321.46	
3R-322/25S	
3R-322/50E	
	,,
3R-322/100	97
3R-333-03 1	
3R-333-05 1	
3R-333-T20	
3R-400.24-11	
51(-400.24-11	12
3R-400.34	12
3R-403	
3R-404-25	
3R-405.11E	
3R-405.16E	
JI1-40J.10L	10
3R-406.9	35
3R-406.11	
3R-406.23	
3R-400.25 3R-410.1-M	
3R-410.1-M 3R-410.31-5	
31-410.31-3	14

3R-446.1135
3R-460.31-514
3R-460.3214
3R-460.3413
3R-460.3714
3R-460.4614
3R-460.83-2 13
3R-460.86-2
3R-461.1E-GA16
3R-461-8.8-HP17
3R-463/503396
3R-465.1E-A17
3R-465-LE17
3R-466.4033
3R-466.4033-S35
3R-466.10033
3R-466.15033
3R-467.9-1
3R-468.31-S 20
3R-469-10 17
3R-469-16 17
3R-469-16
3R-491E16
3R-491E
3R-491E16
3R-491E
3R-491E16 3R-491E-HP16 3R-494-XXX18
3R-491E
3R-491E.       16         3R-491E-HP       16         3R-494-XXX       18         3R-600.1-30       29         3R-600.10-3       31         3R-600.10-3       31         3R-600.10-3N       53         3R-600.10-3RS       31         3R-600.10-30       31
3R-491E
3R-491E.       16         3R-491E-HP       16         3R-494-XXX       18         3R-600.1-30       29         3R-600.10-3       31
3R-491E
3R-491E.       16         3R-491E-HP       16         3R-494-XXX       18         3R-600.1-30       29         3R-600.1-30V       31         3R-600.10-3       31         3R-600.10-3       31         3R-600.10-3RS       31         3R-600.10-3Q       31         3R-600.10-3RS       31         3R-600.10-30       31         3R-600.10-30       31         3R-600.12-30       21         3R-600.12-30       30         3R-600.12-30       25         3R-600.20       29
3R-491E
3R-491E.       16         3R-491E-HP       16         3R-494-XXX       18         3R-600.1-30       29         3R-600.1-30V       31         3R-600.10-3       31         3R-600.10-3       31         3R-600.10-3RS       31         3R-600.10-3Q       31         3R-600.10-3RS       31         3R-600.10-30       31         3R-600.10-30       31         3R-600.12-30       21         3R-600.12-30       30         3R-600.12-30       25         3R-600.20       29
3R-491E.       16         3R-491E-HP       16         3R-494-XXX       18         3R-600.1-30       29         3R-600.10-3       31         3R-600.10-3       31         3R-600.10-3       31         3R-600.10-3       31         3R-600.10-3RS       31         3R-600.10-30       31         3R-600.10-3RS       31         3R-600.10-30       31         3R-600.12-30       25         3R-600.22       29         3R-600.22       29         3R-600.23-S       24
3R-491E
3R-491E.       16         3R-491E-HP       16         3R-494-XXX       18         3R-600.1-30       29         3R-600.10-3       31         3R-600.10-3       31         3R-600.10-3       31         3R-600.10-3       31         3R-600.10-3RS       31         3R-600.10-30       31         3R-600.10-3RS       31         3R-600.10-30       31         3R-600.12-30       25         3R-600.22       29         3R-600.22       29         3R-600.23-S       24
3R-491E
3R-491E.       16         3R-491E-HP       16         3R-494-XXX       18         3R-600.1-30       29         3R-600.10-3       31         3R-600.10-3       31         3R-600.10-3       31         3R-600.10-3       31         3R-600.10-3RS       31         3R-600.10-3Q       31         3R-600.10-3Q       31         3R-600.10-3Q       31         3R-600.10-3Q       30         3R-600.12-3Q       29         3R-600.12-3Q       29         3R-600.22       29         3R-600.23-S       24         3R-600.24-S       24         3R-600.24-S       24
3R-491E

3R-600.84-3	26
3R-600.84-3N	53
3R-600.84-30	26
3R-600.86-3	
3R-600.86-3N	
3R-600.86-30	27
3R-601.1E-N	54
3R-601.1E-P	
3R-601.3	
3R-601.6	
3R-601.7E-P	42
3R-601.7-N	54
3R-601.52	44
3R-601.116-75PA	44
3R-602.10-V	30
3R-602.81	30
3R-602.81RS	
3R-603.9	
3R-605.1E45, 55,	
3R-605.1EE 45,	
3R-605.2E 45,	63
3R-605.2E45, 3R-605.2EE	
3R-605.2EE 45,	63
3R-605.2EE45, 3R-605.2RS	63 45
3R-605.2EE 45,	63 45 63
3R-605.2EE	63 45 63
3R-605.2EE	63 45 63 63
3R-605.2EE	63 45 63 63 45
3R-605.2EE	63 45 63 63 45 45
3R-605.2EE	63 45 63 63 45 45 45
3R-605.2EE	63 63 63 45 45 45 45
3R-605.2EE	63 63 63 45 45 45 45
3R-605.2EE	<ul> <li>63</li> <li>45</li> <li>63</li> <li>63</li> <li>45</li> <li>45</li> <li>45</li> <li>45</li> <li>55</li> </ul>
3R-605.2EE	<ul> <li>63</li> <li>45</li> <li>63</li> <li>63</li> <li>45</li> <li>45</li> <li>45</li> <li>45</li> <li>55</li> <li>46</li> </ul>
3R-605.2EE	63 45 63 45 45 45 45 55 55 46 54
3R-605.2EE	<ul> <li>63</li> <li>45</li> <li>63</li> <li>63</li> <li>45</li> <li>45</li> <li>45</li> <li>45</li> <li>55</li> <li>46</li> <li>54</li> <li>46</li> </ul>
3R-605.2EE       45,         3R-605.2RS       45,         3R-605.4EE       45,         3R-605.10       45,         3R-605.10       38,         3R-605.10E       38,         3R-605.10E       38,         3R-605.14E       48,         3R-606       48,         3R-606.1       38,	<ul> <li>63</li> <li>45</li> <li>63</li> <li>63</li> <li>45</li> <li>45</li> <li>45</li> <li>55</li> <li>46</li> <li>54</li> <li>46</li> <li>55</li> </ul>
3R-605.2EE       45,         3R-605.2RS       3R-605.4E         3R-605.4EE       45,         3R-605.10       45,         3R-605.10E       3R-605.10E         3R-605.10E       3R-605.14E         3R-605.14E       48,         3R-606       3R-606.1         3R-606.1       3R-606.1	<ul> <li>63</li> <li>45</li> <li>63</li> <li>63</li> <li>45</li> <li>45</li> <li>45</li> <li>55</li> <li>46</li> <li>54</li> <li>46</li> <li>55</li> </ul>
3R-605.2EE       45,         3R-605.2RS       3R-605.4E         3R-605.4EE       45,         3R-605.10       3R-605.10E         3R-605.10E       3R-605.10E         3R-605.10E       3R-605.14E         3R-605.6E       48,         3R-606       3R-606.1         3R-606.1       3R-606.1         3R-606.1       3R-608.31E	63 45 63 45 45 45 55 46 54 46 55 42
3R-605.2EE       45,         3R-605.2RS       3R-605.4E         3R-605.4EE       45,         3R-605.10       3R-605.10E         3R-605.10E       3R-605.10E         3R-605.10E       3R-605.14E         3R-605.6E       48,         3R-606       3R-606.1         3R-606.1       3R-606.1         3R-606.1       3R-606.1         3R-608.51E       3R-608.51E	63 45 63 45 45 45 55 45 55 46 55 42 44
3R-605.2EE       45,         3R-605.2RS       3R-605.4E         3R-605.4EE       45,         3R-605.10       45,         3R-605.10E       3R-605.10E         3R-605.10E       3R-605.14E         3R-605.14E       48,         3R-606       3R-606.1         3R-606.1       3R-606.1	63 45 63 45 45 45 55 46 54 46 55 42 44 30
3R-605.2EE       45,         3R-605.2RS       3R-605.4E         3R-605.4EE       45,         3R-605.10       3R-605.10E         3R-605.10E       3R-605.10E         3R-605.14E       48,         3R-606       48,         3R-606.1       3R-606.1         3R-608.51E       3R-608.51E	63 45 63 45 45 45 55 45 55 46 55 42 40 29

## Index

3R-610.46-3N				53
3R-611.2	.48,	55,	65,	74
3R-611.4	.48,	55,	65,	74
3R-611.46			21,	65
3R-612.6				
3R-612.54-A				43
3R-612.54-S				43
3R-612.70-A				48
3R-612.70-S				48
3R-612.75-S				48
3R-612.116-A				
3R-612.116-S				44
3R-614-04	19, 5	50, 8	5, 1	02
3R-614-06				50
3R-628.31-S				44
3R-628.41-S				45
3R-640.14-30				32
3R-650/8x5				50
3R-650/8-JR				19
3R-651E-N				54
3R-651E-P				40
3R-651.3				40
3R-651.7E-N				54
3R-651.7E-P				40
3R-651.7E-S				40
3R-651.7E-XS				
3R-651.13				41
3R-651.70-P				43
3R-651.70-XS				
3R-651.75E-N				54
3R-651.75E-P				
3R-652.2				
3R-652.9				33
3R-653				
3R-653-S				34
3R-656				
3R-656.1				
3R-656.2-P				
3R-656.21-SP03				
3R-656.31-3P				46

3R-656.31-5P 46
3R-658.1E-S
3R-658.2E-S41
3R-658.4E-S
3R-658.31E
51( 050.012
3R-659.16-P43
3R-659.20-P 43
3R-659.32-P
3R-680.1-2 58
3R-680.1-2V 59
3R-680.10-2 58
3R-680.10-2A 59
3R-680.10-2ARS59
3R-680.10-2RS58
3R-680.10-360
3R-680.19-2
3R-680.24-S
3R-680.24-V 58
3R-681.51
3R-681.51-SA62
3R-681.7162
3R-681.156-A 62
3R-681.600-24461
3R-682.600-A 34, 61
3R-682.600-RS61
3R-686.1-HD64
3R-690.1-11067
3R-690.1-142
3R-690.1-18571
3R-690.1-185-RS
3R-690.1-220
511-070.1-220
3R-690.1-220-RS73
3R-690.1-220-RS73 3R-690.1-26075
3R-690.1-220-RS73 3R-690.1-26075 3R-691.1-11067
3R-690.1-220-RS73 3R-690.1-26075
3R-690.1-220-RS       73         3R-690.1-260       75         3R-691.1-110       67         3R-691.1-142       69
3R-690.1-220-RS       73         3R-690.1-260       75         3R-691.1-110       67         3R-691.1-142       69         3R-691.1-185       71
3R-690.1-220-RS       73         3R-690.1-260       75         3R-691.1-110       67         3R-691.1-142       69         3R-691.1-185       71         3R-691.1-220       73
3R-690.1-220-RS       73         3R-690.1-260       75         3R-691.1-110       67         3R-691.1-142       69         3R-691.1-185       71
3R-690.1-220-RS       73         3R-690.1-260       75         3R-691.1-110       67         3R-691.1-142       69         3R-691.1-185       71         3R-691.1-220       73
3R-690.1-220-RS       73         3R-690.1-260       75         3R-691.1-110       67         3R-691.1-142       69         3R-691.1-185       71         3R-691.1-220       73         3R-691.1-260       75

3R-695.2-142RS 3R-695.2-185 3R-695.2-185RS 3R-695.2-220 3R-695.2-220RS	71 71 73
3R-695.2-260 3R-696.1-110 3R-696.1-142 3R-696.1-185 3R-696.1-220	68 70 72
3R-696.1-260 3R-699.20-110D 3R-699.20-142D 3R-699.40-142D 3R-770-1	67 70 70
3R-770-5 3R-770-19-1 3R-770.6-1 3R-771.2 3R-771.2-HCP	86 87 89
3R-771.7 3R-772.2 3R-776.1-2 3R-863.01 3R-863.01-10 48, 55, 64, 74, 83, 1	89 90 83
3R-863.25-1050, 65, 1 3R-901-10E-TX50, 65, 1 3R-901-10RS1 3R-901-20E1 3R-901-20RS1	01 01 01
3R-902-10E       1         3R-902-20.0E       1         3R-903-XX.XX       1         3R-914-10       1         3R-915-20E       1	02 01 02
3R-915-M12E	01 01 49

## Index

3R-A21944       21, 49         3R-A26488       50         3R-A3620       49         3R-CH771.35       89         3R-ER16E       103         3R-ER20E       103         3R-ER32E       103
3R-LS288P
3R-MFT4x12E19
3R-PI4.5x20E19
3R-PI4.5x25E19
3R-SSP115-BASE
3R-SSP115-JUN
3R-SSP115-MACR0 48, 65
3R-SSP115-DYN90
3R-SP1505524
3R-SP18286
3R-SP19047 14
3R-SP19143 12
3R-SP1926916
3R-SP19270 16
3R-SP20753 104
3R-SP24460 25
3R-SP26771 25
3R-SP26712 60
3R-SP26771-RS25
3R-TXXXX 21, 49
3R-SP28219 69
3R-SP28219-RS 69
3R-SP28268
3R-SP2834073
3R-SP28340-RS
3R-SP28345
3R-SP28395 67
3R-SP29742
3R-SP29745
3R-SP29998
3R-SP30752
3R-SP30752
JN-JFJU777

3R-SP31380-RS67
3R-SP33136-ARS59
3R-SP33136-RS 59
3R-US90-60143
3R-US400.3
3R-05400.3
3R-US400.5 18
3R-US611.4 41
90027
90027.01
90027.0220
00007.00
90027.03
90356.10
90356.20
90356.21
90356.22
70330.22
90412.1X25
90412.2X27
9044364
90476.01
90476.02
/04/0.02
90576.05
90716.09
90718.04
90809.0359
9081562
/001002
9084229
90842.0150
90964
C 188 550
C 188 560
C 210 06079
C 219 007
C 219 11079
C 219 65079
C 219 80079
C 522 52081
C 522 54081
1 621 7111 07
C 531 210
C 531 25083

C 694 26081
C 694 30080
C 694 61080
C 694 64080
C 810 65084
C 810 81082
C 810 83082
C 810 85082
C 810 870-XX 84
C 810 880-XX 84
C 810 96082
0 010 /00 02
C 846 60080
C 846 60080
C 846 600

## Optimize the uptime of your equipment with our Customer Services

- + Ensuring productivity.
- + Reducing running costs and wasted parts.
- + Maximizing the return on your System 3R investments.
- + Extending the product lifetime of your System 3R equipment while maintaining optimum precision.
- + Ensuring robot cell safety satisfies present machine directives.

System 3R's Customer Services is uniquely positioned to help you maximize the availability, value, precision and productivity of your System 3R equipment. Our cost-effective, customer-centric and expert services put your success at the center, ramp up your productivity and ensure predictable, uninterrupted uptime. System 3R's service engineers are your expert partners for a wide range of success-triggering services.

For more info ask your local System 3R dealer.

For contact details, please refer to: www.system3r.com.

For mor For cont www.sy:



٠

T-2479-E (GFMS) 18.10

© GF Machining Solutions, System 3R International AB, 2018 Subject to modifiactions.

